

My Curriculum (Planner)

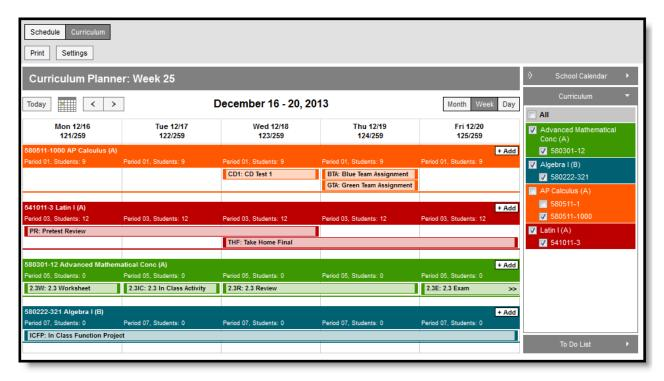
Last Modified on 10/22/2022 9:31 am CDT

This tool is available as part of the Campus Learning premium offering. Visit What is Campus Learning? to learn more.

PATH: Campus Instruction > Planner > Curriculum View

The Curriculum view of the Planner shows assignments in each of your sections, based on the school and calendar options you've selected. This view gives you the opportunity to view all assignments for a given week or day and modify them as needed.

An additional option displays on the right where you can select specifically which sections display.



Curriculum View in the Planner

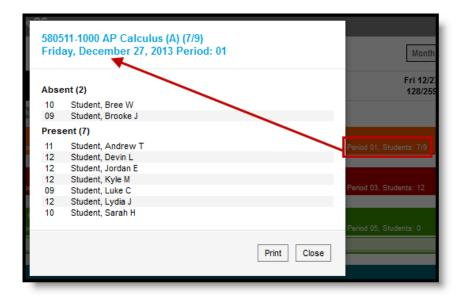
The bar for each assignment runs from the Assigned Date to the Due Date. Click on the assignment name to view and modify the assignment, or click the **Add** button to create an assignment.

See the Add Curriculum from the Library article for more information about searching the curriculum library.

You can also modify an assignment by clicking on it and dragging it to a new day within the same section. Dates automatically update based on your placement.



Click on the **Period #, Students: #** line on a day to view a student list, which includes any scheduled absences. Print this list if desired.

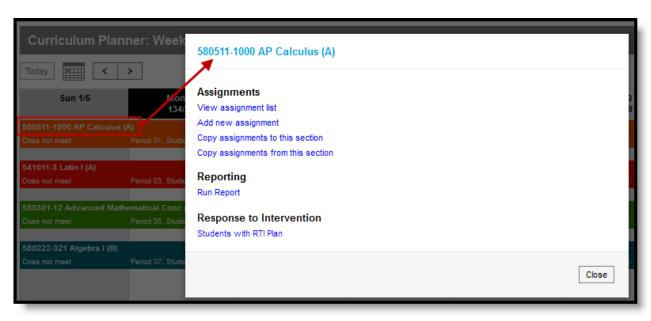


Student Attendance in the Curriculum View

Blended Learning

If your school is using Blended Learning, your roster will be divided by students who are physically in class and those who attending virtually. Each student's group is indicated with the icon and name.

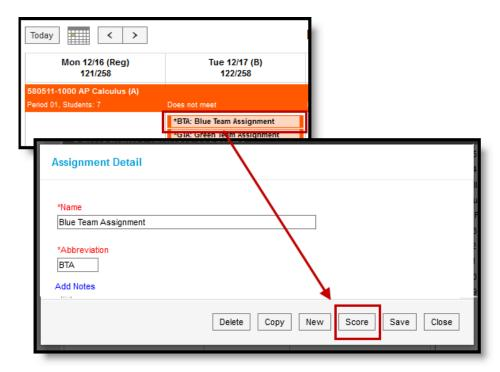
Click the name of a section to open additional section options:



Section Options



Click the name of an assignment and then click **Score** to score an assignment from the planner.

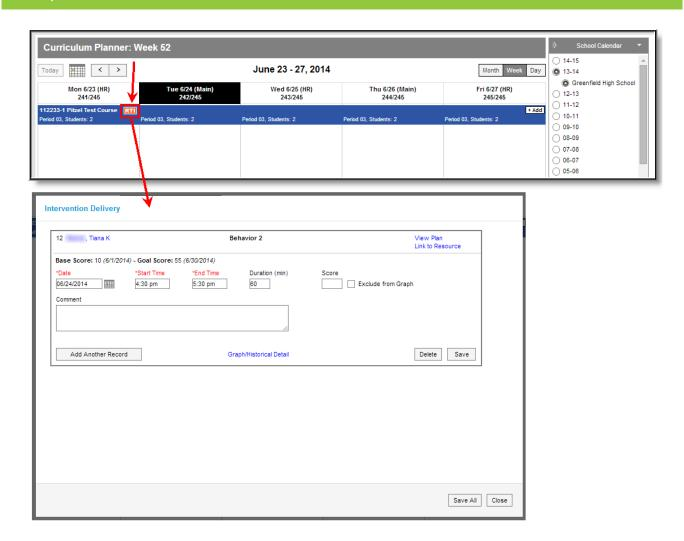


Scoring an Assignment through the Curriculum View

Click the RTI icon to enter an intervention delivery record from the planner (see image below).

A teacher must have at least **R**(ead) tool rights to Document Sections (Student Information > Response to Intervention > General > Documents > Plan > Document Sections) in order to access the View Plan and Link to Resource links shown on the Intervention Delivery screen (see the image below).





Entering an Intervention Delivery Record through the Curriculum View