

## **Maine Enrollments**

Last Modified on 10/22/2022 9:31 am CDT

General Enrollment Information | State Reporting Fields | Special Education Fields

**Classic View:** Student Information > General > Enrollments

**Search Terms:** Enrollments

The Enrollments tool displays all current and historical occurrences of a student's enrollment in a district.

By default, enrollment records are listed first by grade level, then by enrollment start date. To reorder the list of enrollments, click the blue hyper-linked headers in the Enrollments Editor list. The list of enrollments can be sorted by Grade, Calendar, Start Date or End Date.

See the core Enrollments article for information on necessary tool rights, available Ad hoc fields, and guidance on adding and printing Enrollment records.

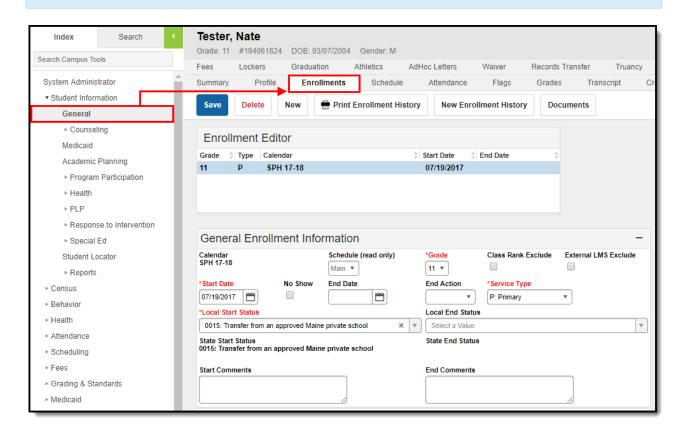


Image 1: Student Information > General > Enrollments

## **General Enrollment Information**

PATH: Student Information > General > Enrollments > General Enrollment Information Editor



For information about each field in the General Enrollment Information editor, see the General Enrollment Information section of the Enrollments article.

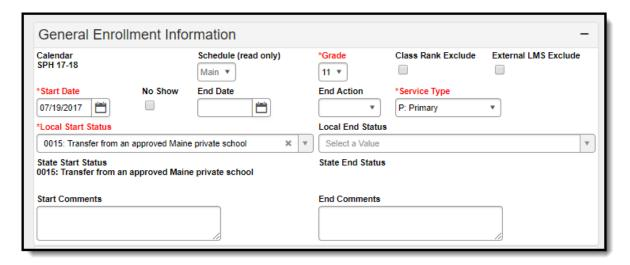


Image 2: Student Information > General > Enrollments > General Enrollment Information

## **State Reporting Fields**

PATH: Student Information > General > Enrollments > State Reporting Fields Editor

The State Reporting Fields editor contains data elements used in state reporting extracts and federal reporting.

Several state reporting fields have been moved to and now report from the State Reporting Tab.

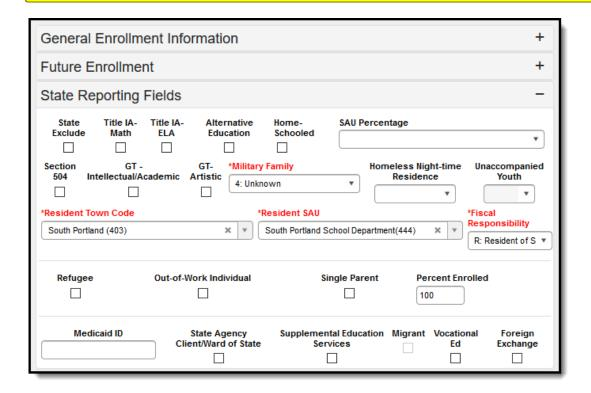




Image 3: Student Information > General > Enrollments > State Reporting Fields Editor

The following fields appear in Maine State Reporting Fields editor. The "Reports Used In" column indicates which state reports draw from each field. Each report name is a link that leads to that report's page, which includes tables of options for each applicable dropdown field.

Field	Description	Database Location	Reports Used In
State Exclude	Excludes the enrollment record from reporting on all state reporting extracts that honor state exclude functionality.	Enrollment.stateExclude	Students marked as State Exclude are not included in any state reports.
Title IA - Math	Indicates if the child is considered at risk and is eligible for Title IA services by virtue of their status.	EnrollmentME.title1	N/A
Title IA - ELA	Indicates if the child is considered at risk and is eligible for Title IA services by virtue of their status.	EnrollmentME.titleIA	Enrollment Report
Alternative Ed	Indicates if the student is participating in an alternative education program.	EnrollmentME. alternativeEducation	Enrollment Report
SAU Percentage	Indicates the percentage of time spent at school by a home school student. This field can also indicate students who only receive Special Education services at the school.	EnrollmentME.sauPercent	Enrollment Report
Section 504	Indicates if the student has a 504 Plan.	Enrollment.section504	Enrollment Report
GT - Academic	Indicates if the student is classified as gifted and talented intellectual/academic.	EnrollmentME. intelAcademic	Enrollment Report
GT - Artistic	Indicates if the student is classified as gifted and talented - artistic.	EnrollmentME.artistic	Enrollment Report



Field	Description	Database Location	Reports Used In
Military Family	Indicates the student qualifies as a child of US military under the Interstate Compact on Educational Opportunity for Military Children.	EnrollmentME. militaryFamilyFlag	Enrollment Report
<b>Homeless Code</b>	Indicates the nighttime residence of the homeless student.	Enrollment.homeless	Enrollment Report
Unaccompanied Youth	Indicates the student is not in the presence of a parent, guardian or legal status identified by the court system.	EnrollIment. mvUnaccompianedYouth	Enrollment Report
Resident Town Code	Indicates the student's town of residence.	EnrollmentME. residentTownNumber	Enrollment Report
Resident SAU	Indicates the student's Resident SAU code (resident district). Resident SAU values are limited to only those valid for the Resident Town Code selected.	Enrollment.residentDistrict	Enrollment Report
Fiscal Responsibility	Indicates who is responsible for the cost of the student's education.	Enrollment.stateAid	Enrollment Report
Refugee	Indicates if the student is a refugee.	EnrollmentME.refugee	Enrollment Report
Out of Work Individual	Indicates the student provides unpaid services to a family member(s) in their home or were dependent on the income of another family member but is no longer supported by that income or is underemployed or experiencing difficulty in obtaining employment.	Enrollment. displacedHomemaker	CTE
Single Parent	Indicates the student is a single parent.	Enrollment.singleParent	N/A
Serving SAU	Identifies the student's serving district which is responsible for reporting data to the state.	Enrollment.servingDistrict	N/A
Percent Enrolled	The percent the student is enrolled in the school.	Enrollment. percentEnrolled	N/A



Field	Description	Database Location	Reports Used In
Medicaid ID	The student's Medicaid ID number.	Enrollment. medicaidNumber	N/A
Ward of State	Indicates if the student is in the care or custody of DHS, BDS or DOC.	EnrollmentME.stateAgency	N/A
Supplemental Education Services	Indicates if the student is receiving supplemental education services.	EnrollmentME.SES	N/A
Migrant	Indicates if the student has migrant status.	Enrollment.migrant	N/A
Vocational Ed	Indicates if the student is participating in a vocational education program.	Enrollment.vocationalCode	N/A
Foreign Exchanged	Indicates if the student is a foreign exchange student.	EnrollmentME. foreignExchange	N/A

## **Special Education Fields**

As of Release Pack .1801, Special Education Fields have been moved to the ME State Reporting Plan (Student Information > Special Ed > General > Documents > Plan > ME State Reporting Plan).



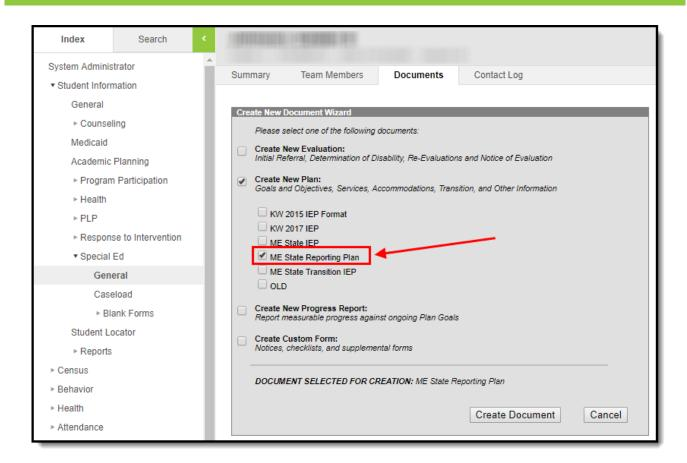


Image 4: Student Information > Special Ed > General > Documents > Plan > ME State Reporting Plan