

# **Ed-Fi v3.X - Ed-Fi Configuration Tool - Set Resource Preferences**

Last Modified on 10/22/2022 9:59 am CDT

Classic View: System Administration > Ed-Fi > Ed-Fi Configuration

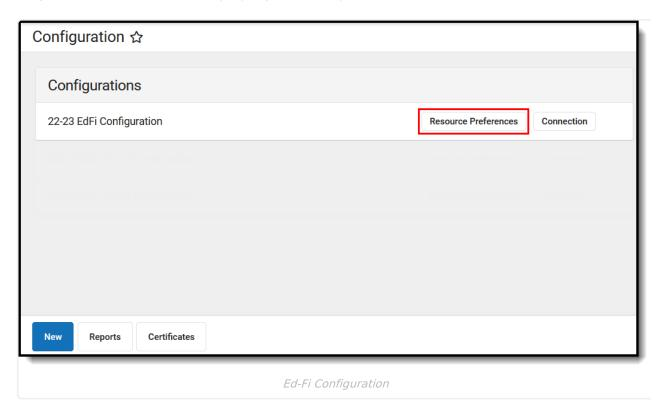
**Search Terms:** Ed-Fi Configuration

Tool Rights | Prerequisites | Resource Preferences

The information on this page is only for customers using Ed-Fi version 3.X.

The Ed-Fi Configuration tool is used to establish Ed-Fi data resources.

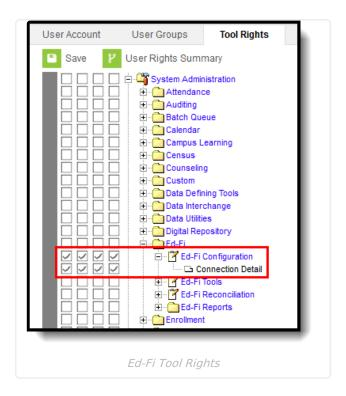
Once Resource Preferences have been selected, a valid configuration is made and Ed-Fi ID's are assigned to users, data will flow properly from Campus to Ed-Fi.



## **Tool Rights**

In order to modify and configure Ed-Fi Resource Preferences, you must have at least  $\mathbf{R}$ (ead) and  $\mathbf{W}$ (rite) tool rights values.





### **Prerequisites**

- Ed-Fi functionality must be enabled via the Enable Ed-Fi System Preference.
- Ed-Fi should be properly configured via the Ed-Fi Configuration tool.

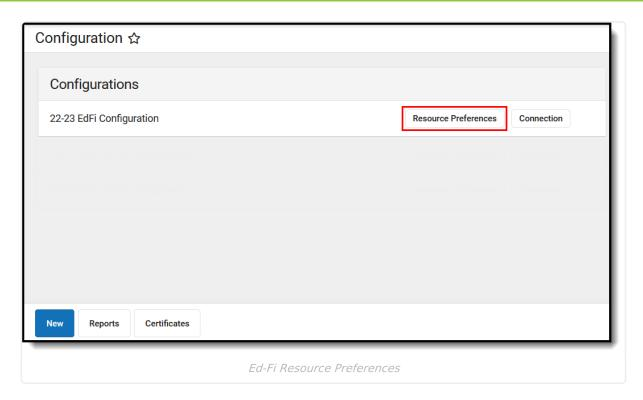
### **Resource Preferences**

Resource Preferences determine which information is sent to Ed-Fi. These options apply to all schools within the district. If the state did not request a resource, it does not appear in this list, meaning different options may be available for different states. Some mapping screens may be 'read only' if specific business rules are required by your state. Consult your localized Ed-Fi articles for more information.

Resources should be toggled off until all data setup is complete and the district is ready to send data to Ed-Fi.

1. Select the **Resource Preferences** button.

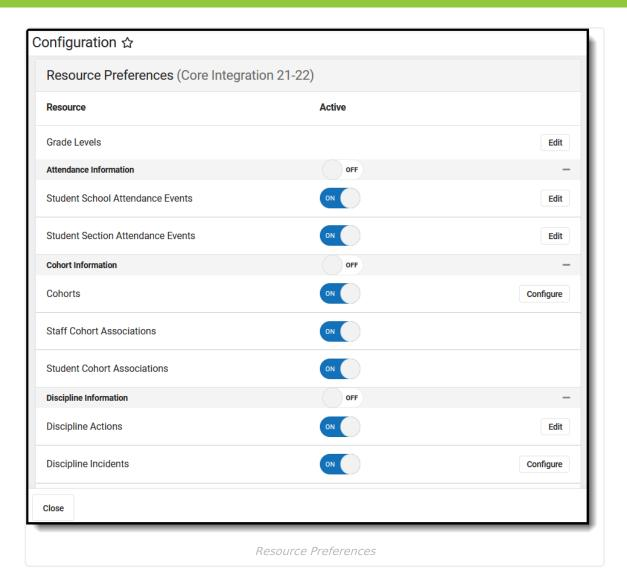




2. Click the **Edit** or **Configure** button to modify the resource preferences. Configure displays if preferences have not previously been saved. Edit displays when preferences have already been set and saved. Resources can be expanded by clicking the "+" sign or collapsed by clicking the " - " sign.

If the Configure or Edit button do not display, then the resource does not need to be mapped and the toggle button can be used to turn the resource on or off.





- 3. Select a link below to view how to set the Resource Preferences..
- 4. If needed, turn the resource preference to ON.

# Resource Preference Grade Levels Grade Levels is not a resource. Grade Levels cannot be toggled on or off because it is a mapping that multiple resources use to determine grade level information. Attendance Information Student Program Attendance Event Student School Attendance Event Student Section Attendance Event Cohort Information



Cohorts
Staff Cohort Association
Student Cohort Association
Discipline Information
Discipline Actions
Discipline Incidents
Restraint Events
Student Discipline Incident Association
Student Discipline Incident Behavior Associations
Education Organization Information
Schools
<b>Grade Information</b>
Course Transcript
Grades
Grading Periods
Learning Standards
Student Academic Record
Parent Information
Parents
Student Parent Association
Schedule Information
Bell Schedules
Calendars
Calendar Dates
Class Periods
Course Offering
Course
Locations
Section



Sessions	
Staff Section Association	
Student Section Association	
Staff Information	
Staff	
Staff Education Organization Assignment Association	
Staff Education Organization Contact Association	
Staff School Association	
Student Information	
Post Graduate Activities	
Student	
Graduation Plans	
Programs	
Student CTE Program Association	
Student Early Learning Program Association	
Student Education Organization Association	
Student Education Organization Responsibility Associations	
Student Homeless Program Association	
Student Language Instruction Program Association	
Student Migrant Education Program Association	
Student Neglected or Delinquent Program Association	n
Student Needs	
Student Program Association	



Student School Food Service Program Association

Student Special Education Program Association

Student Special Education Program Eligibility Associations

Student Title 1 Part A Program Association