

Ed-Fi v3.X - Course Offerings Resource Preferences

Last Modified on 10/22/2022 9:59 am CDT

Classic View: System Administration > Ed-Fi > Ed-Fi Configuration

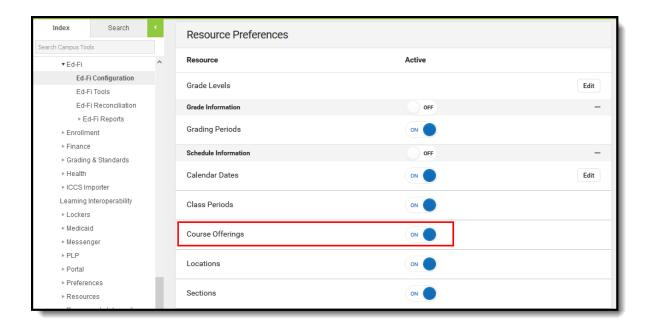
Search Terms: Ed-Fi Configuration

The Ed-Fi Configuration tool is used to establish Ed-Fi data resources.

State specific information: Arizona, Wisconsin

The following describes how to enable the Course Offerings resource for Ed-Fi reporting.

1. Set the Course Offerings preference to ON.



Arizona

The following describes how to set additional resource preferences for the Course Offerings resource in Arizona. If the Configure or Edit buttons do not display, then the resource does not need to be mapped and the toggle button can be used to turn the resource on or off.

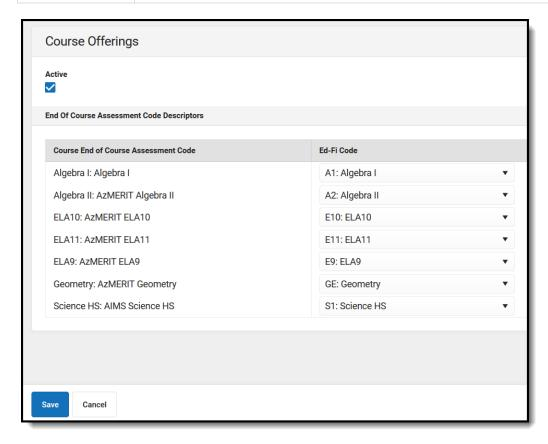
If a mapping is changed, a resync must be performed on the resource in order for the new mappings to send correctly.

1. Select the appropriate **Ed-Fi Code** for the Course Offerings.



Any item not mapped will not report to Ed-Fi.

End of Course Assessment Code Descriptors	
Attribute Dictionary	System Administration > Attribute/Dictionary > Course > End of Course Assessment Code
UI Location	Scheduling > Courses > End of Course Assessment Code



2. Click Save.

Wisconsin

The following describes how to set additional resource preferences for the Course Offerings resource in Wisconsin. If the Configure or Edit buttons do not display, then the resource does not need to be mapped and the toggle button can be used to turn the resource on or off.

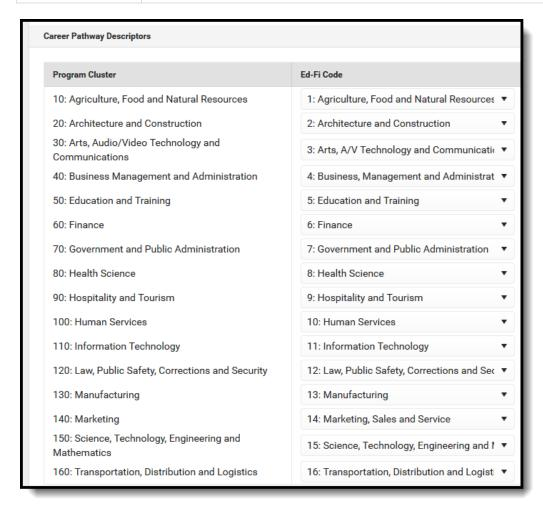
If a mapping is changed, a resync must be performed on the resource in order for the new mappings to send correctly.

1. Select the appropriate **Ed-Fi Code** for the Career Pathway Descriptors.



Any item not mapped will not report to Ed-Fi.

Program Cluster	
Attribute Dictionary	System Administration > Custom > Attribute/Dictionary > Program > Cluster
UI Location	Scheduling > Course > Custom Data Elements > Cluster/ Career Program Pathway



2. Click Save.