

# **Ed-Fi v3.X - Sections Resource Preferences**

Last Modified on 10/22/2022 9:59 am CDT

Classic View: System Administration > Ed-Fi > Ed-Fi Configuration

**Search Terms:** Ed-Fi Configuration

The Ed-Fi Configuration tool is used to establish Ed-Fi data resources.

State specific information: Arizona, Nebraska, Wisconsin

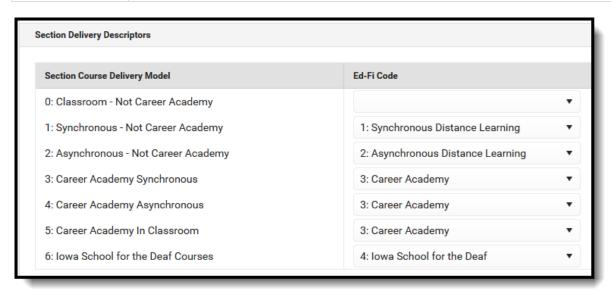
The following describes how to set the resource preferences for the Sections resource. If the Configure or Edit buttons do not display, then the resource does not need to be mapped and the toggle button can be used to turn the resource on or off.

If a mapping is changed, a resync must be performed on the resource in order for the new mappings to send correctly.

1. Select the appropriate **Ed-Fi Code** for the Educational Environmental Types. The **Show Inactive** button can be used to show Educational Environmental Types that are not active.

Any item not mapped will not report to Ed-Fi.

Education Environment Descriptors		
Attribute Dictionary	System Administration > Custom > Attribute Dictionary > Section > Instructional Setting	
UI Location	Course > Section > Instructional Setting	



2. Click Save.



## **Arizona**

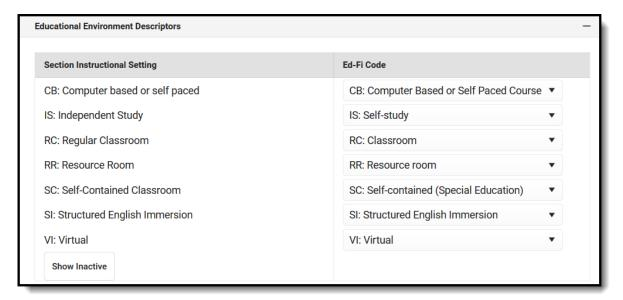
The following describes how to set the resource preferences for the Sections resource in Arizona. If the Configure or Edit buttons do not display, then the resource does not need to be mapped and the toggle button can be used to turn the resource on or off.

If a mapping is changed, a resync must be performed on the resource in order for the new mappings to send correctly.

1. Select the appropriate **Ed-Fi Code** for the Educational Environment Descriptors.

Any item not mapped will not report to Ed-Fi.

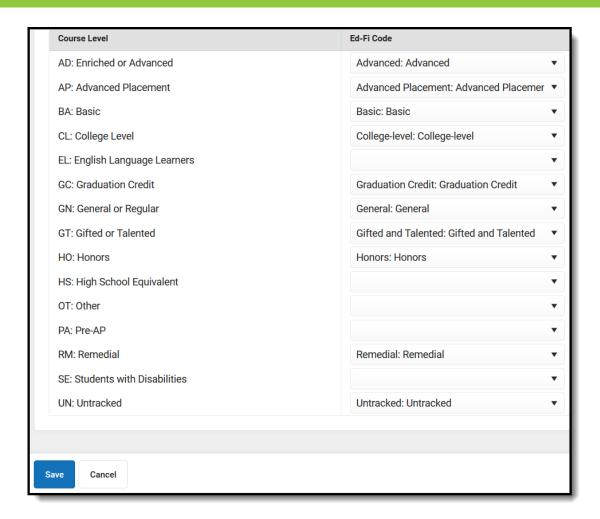
Section Instructional Setting		
Attribute Dictionary	System Administration > Custom > Attribute/Dictionary > Section > Instructional Setting	
UI Location	Scheduling > Courses > Section > Instructional Setting	



2. Select the appropriate **Ed-Fi Code** for the Course Level Characteristic Descriptors.

Course Level	
Attribute Dictionary	System Administration > Custom > Attribute/Dictionary > Course > Level
UI Location	Scheduling > Courses > SCED Course Level





3. Click Save.

# Nebraska

The following describes how to set the resource preferences for the Sections resource in Nebraska. If the Configure or Edit buttons do not display, then the resource does not need to be mapped and the toggle button can be used to turn the resource on or off.


If a mapping is changed, a resync must be performed on the resource in order for the new mappings to send correctly.

1. Select the appropriate **Ed-Fi Code** for the Section Course Delivery Descriptors.

Any item not mapped will not report to Ed-Fi.

Section Course Delivery Model		
Attribute Dictionary	System Administration > Custom > Attribute/Dictionary > Course > Course Delivery Model	
UI Location	Scheduling > Course> Course Delivery Model Scheduling > Course> Section > Course Delivery Model	





2. Click Save.

### Wisconsin

The following describes how to set the resource preferences for the Sections resource in Wisconsin. If the Configure or Edit buttons do not display, then the resource does not need to be mapped and the toggle button can be used to turn the resource on or off.

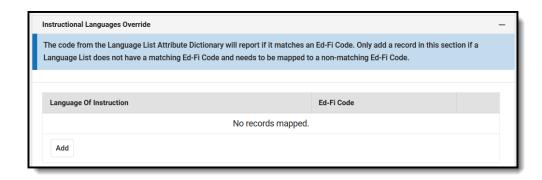
If a mapping is changed, a resync must be performed on the resource in order for the new mappings to send correctly.

1. Select the appropriate **Ed-Fi Code** for the Instructional Language Overrides.

**Note:** The code from the Language List Attribute Dictionary reports if it matches an Ed-Fi Code. Only add a record in this section if a Language List does not have a matching Ed-Fi Code and needs to be mapped to a non-matching Ed-Fi Code.

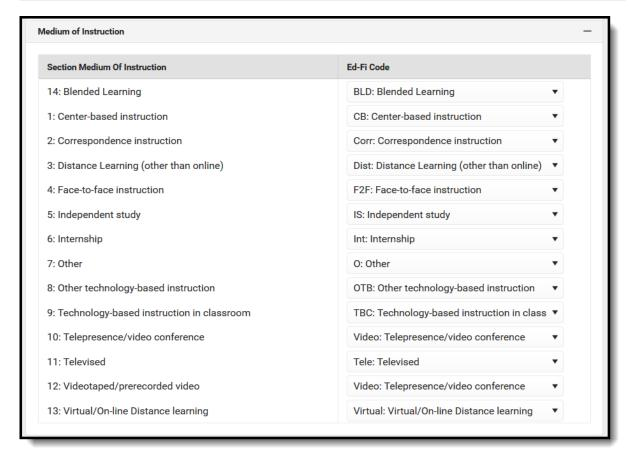
Language of Instruction		
Attribute Dictionary	System Administration > Custom > Attribute/Dictionary > Section > Language of Instruction System Administration > Custom > Attribute/Dictionary > Course > Language of Instruction	
UI Location	Scheduling > Course > Section > Language of Instruction Scheduling > Course > Language of Instruction	





2. Select the appropriate **Ed-Fi Code** for the Medium of Instruction Descriptors.

Section Medium of Instruction		
Attribute Dictionary	System Administration > Custom > Attribute/Dictionary > Section > Medium of Instruction System Administration > Custom > Attribute/Dictionary > Course > Medium of Instruction	
UI Location	Scheduling > Course > Section > Medium of Instruction Scheduling > Course > Medium of Instruction	



#### 3. Click Save.

