

#### **Ed-Fi Event Queue Statistics**

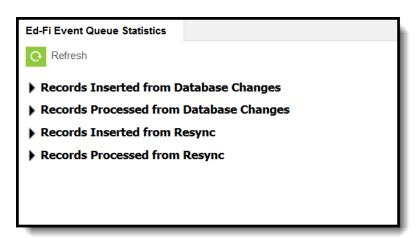
Last Modified on 10/22/2022 9:59 am CDT

Prerequisites | Tool Rights | Understanding the Ed-Fi Event Queue Statistics Tool | Refreshing Data

Classic View: System Administration > Ed-Fi > Ed-Fi Reports > Ed-Fi Event Queue Statistics

Search Terms: Ed-Fi Event Queue Statistics

The Ed-Fi Event Queue Statistics tool details the total number of events that entered the Ed-Fi Event Queue and how many events were processed and inserted in the past 5 days.



Ed-Fi Event Queue Statistics

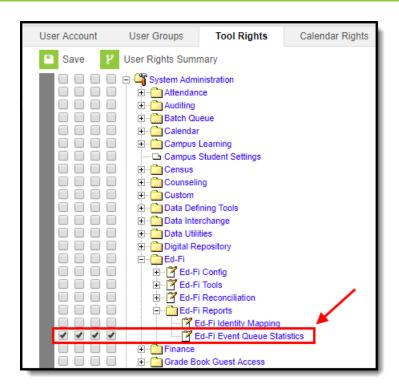
### **Prerequisites**

- Ed-Fi functionality must be enabled via the Enable Ed-FI System Preferences tool.
- In order to properly use Ed-Fi tools, proper values must be established within the Ed-Fi Config tool. This ensures Campus is communicating with Ed-Fi and successfully sending data to their servers.
- Ed-Fi IDs should be assigned to users via the Demographics tab.
- Ed-Fi events must have occurred in the past 5 days in order for data to appear within this tool.

## **Tool Rights**

In order to access and read data in the Ed-Fi Event Queue Statistics tool, users must have at least  $\mathbf{R}(\text{ead})$  tool rights.





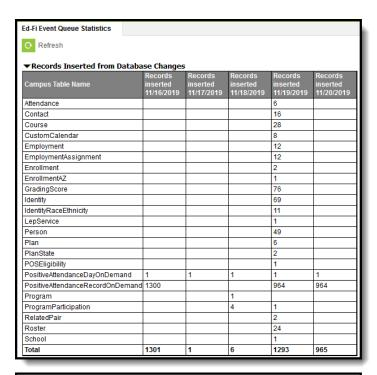
Ed-Fi Event Queue Statistics Tool Rights

# **Understanding the Ed-Fi Event Queue Statistics Tool**

The Ed-Fi Event Queue Statistics tool details how many Ed-Fi records were inserted and processed per Campus Table for the past 5 days.

By using this tool, users can better understand where data changes are coming from on a daily basis and for larger and more active districts, see which Campus tables / resources are highly impacted by mass updates of data (such as using the Task Scheduler).





▼Records Processed from Datal	oase Chang	es			
Campus Table Name	Records processed 11/16/2019	Records processed 11/17/2019	Records processed 11/18/2019	Records processed 11/19/2019	Records processed 11/20/2019
Attendance				6	
Contact				16	
Course				28	
CustomCalendar				8	
Employment				12	
EmploymentAssignment				12	
Enrollment				2	
EnrollmentAZ				1	
GradingScore				76	
Identity				69	
IdentityRaceEthnicity				11	
LepService				1	
Person				49	
Plan				6	
PlanState				2	
POSEligibility				1	
PositiveAttendanceDayOnDemand	1	1	1	1	1
PositiveAttendanceRecordOnDemand	1300			964	964
Program			1		
ProgramParticipation			4	1	
RelatedPair				2	
Roster				24	
School				1	
Total	1301	1	6	1293	965

▼Records Inserted from Resync							
Resource Name	Records inserted 11/16/2019	Records inserted 11/17/2019	Records inserted 11/18/2019	Records inserted 11/19/2019	Records inserted 11/20/2019		
calendars				9			
courseOfferings				10			
courseTranscripts				16			
locations				43			
sections				1580			
sessions				30			
studentEducationOrganizationAssociations				7			
studentNeeds				8			
studentParentAssociations				2			
studentProgramAssociations				2			
students				6			
studentSchoolAssociations				7			
studentSchoolAttendanceEvents				7			
studentSectionAssociations				51			
studentSpecialEducationProgramAssociations				2			
Total				1780			

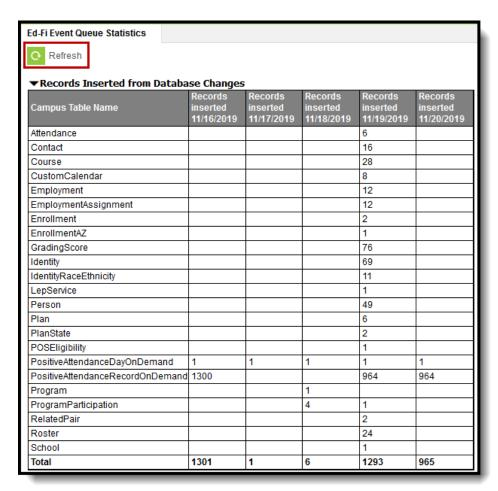


Resource Name		Records processed 11/19/2019	
calendars		9	
courseOfferings		10	
courseTranscripts		16	
locations		43	
sections		1580	
sessions		30	
studentEducationOrganizationAssociations		7	
studentNeeds		8	
studentParentAssociations		2	
studentProgramAssociations		2	
students		6	
studentSchoolAssociations		7	
studentSchoolAttendanceEvents		7	
studentSectionAssociations		51	
studentSpecialEducationProgramAssociations		2	
Total		1780	

Tables Describing Records Inserted and Records Processed

## **Refreshing Data**

To refresh queue statistics and ensure the most up-to-date information is displayed, click the **Refresh** button.



Refreshing Data

