

#### Lunches

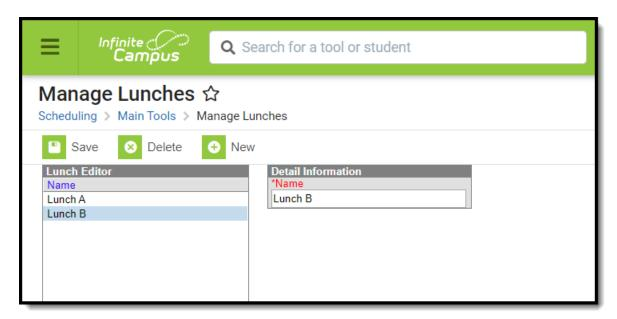
Last Modified on 10/22/2022 10:03 am CDT

Create Lunches | Add Lunch Minutes to Calendar Periods | Set Lunch Assignment on Course Section | Print Student Schedules

Classic View: Scheduling > Lunches

**Search Terms:** Manage Lunches

The Manage Lunches tool allows a school to list different lunch names that can be assigned to students for scheduling purposes for a school that has multiple lunch periods.



Manage Lunches Tool

Lunches are assigned to the Course Section. When lunch minutes are noted on the Calendar Periods, that time is subtracted from instructional time. For this purpose, schools may extend the period immediately before the lunch time or immediately after the lunch time instead of having a separate lunch period.

If a lunch period is included in the Calendar Periods, that information will be printed on the student's Schedule.

This is not required setup for courses. If this is the desired way lunch should be tracked, follow the procedures below.

#### **Create Lunches**

- 1. Select the **New** button from the Action bar. A Detail Information editor displays.
- 2. Enter the Name of Lunch.
- 3. Click the **Save** button when finished. The lunch displays in the Lunch Editor.

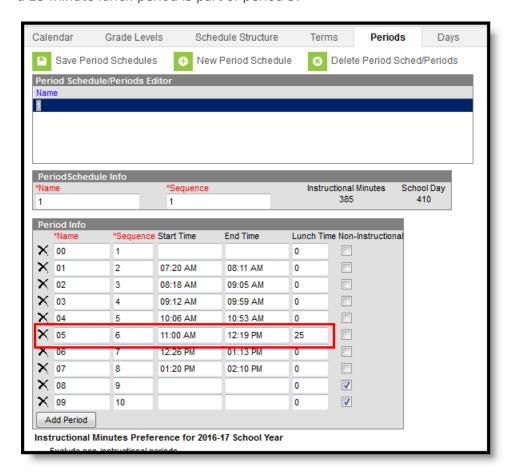


# Add Lunch Minutes to Calendar Periods

Classic View: System Administration > Calendar > Calendar > Periods

Search Terms: Periods

A Lunch Time column displays on the Calendar Periods editor. This is populated with a numeric value of the total lunch time and is subtracted from the day's total instructional minutes. In the example below, the lunch period is a separate period in the schedule. Another way to do this is to have the period before it (period 5) have a start time of 11:22am and an end time of 12:07pm, and a 25 minute lunch period is part of period 5.



Lunch Time Minutes Assigned to a Calendar

For schools that designate that lunch can occur at any interval between a period time, enter the duration of lunch next to that period. For example, a school has two different lunch groups, one eating lunch between 11:15am and 11:40am, and the other eating lunch between 11:40am and 12:05pm. The calendar period has a start time of 11am and an end time of 12:19pm. 25 minutes is set aside for lunch (meaning, instructional minutes are not calculated).

## **Set Lunch Assignment on Course**

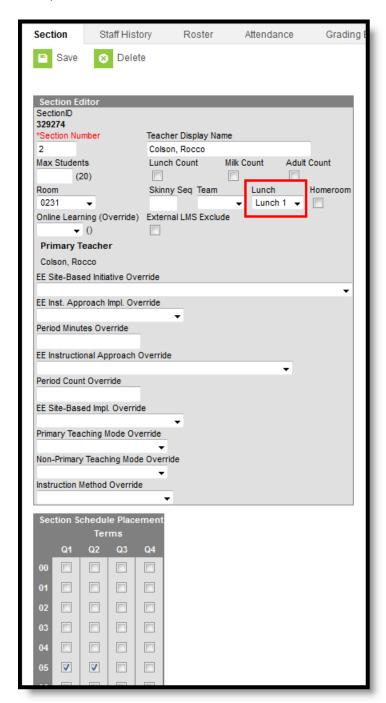


### **Section**

Classic View: System Administration > Calendar > Calendar > Sections

**Search Terms:** Sections

Once the Lunches have been created, a Lunch field displays on the Course Section Editor. This field should be populated for any section that meets during the period when lunch occurs (in this example, sections that meet in Period 5).



Section Lunch Assignment



## **Print Student Schedules**

Classic View: Student Information > General > Schedule

Search Terms: Student Schedule

For students enrolled in sections that meet during that period where lunch is assigned on the Section, a printed Schedule indicates the lunch period for which the student is scheduled.

	2016-17 High School Generated on 06/03/2016 11:18:23 AM Page 1 of 1		Student Schedule Grade: 09 Student Number: 736 Courses enrolled: 2 Mailing Address:	
	Term Q1 (09/01/16- 10/31/16)	Term Q2 (11/01/16- 12/31/16)	Term Q3 (01/01/17- 03/01/17)	Term Q4 (03/02/17- 04/30/17)
00	EMPTY	EMPTY	EMPTY	EMPTY
01	EMPTY	EMPTY	EMPTY	EMPTY
02	EMPTY	EMPTY	EMPTY	EMPTY
03	EMPTY	EMPTY	EMPTY	EMPTY
04	EMPTY	EMPTY	EMPTY	EMPTY
05	0015-2 Core Foods I Rm: 0231 Lunch: Lunch 1	0015-2 Core Foods I Rm: 0231 Lunch: Lunch 1	0016-2 Core Foods II Rm: 0231	0016-2 Core Foods II Rm: 0231
06	EMPTY	EMPTY	EMPTY	EMPTY
07	EMPTY	EMPTY	EMPTY	EMPTY
08	EMPTY	EMPTY	EMPTY	EMPTY
09	EMPTY	EMPTY	EMPTY	EMPTY

Lunch Selection on Printed Student Schedule