

## **User Account Automation Log**

Last Modified on 10/22/2022 10:10 am CDT

Tool Rights | Prerequisites | Generating the User Account Automation Log | Understanding the User Account Automation Log

Classic View: System Administration > User Security > Reports > User Account Automation Log

Search Term: User Account Automation Log

The User Account Automation Log allows users to view detailed information about user account username modifications, user account creation failures, and accounts automatically disabled via preferences set in the Account Security Preferences tool.

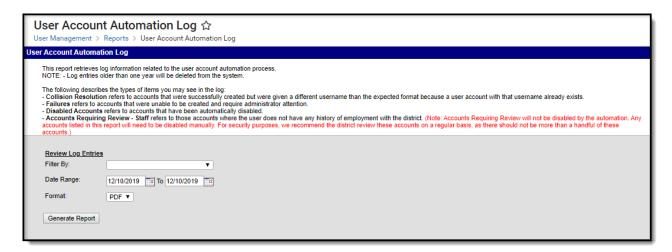


Image 1: User Account Automation Log

## **Tool Rights**

**PATH:** System Administration > User Security > Users > Product Security Roles > Student Information System

In order to access the User Account Automation Log, you must be granted the Student Information System Product Security Role.





## **Prerequisites**

In order for data to properly populate the User Account Automation Log, the following preferences must be enabled:

- The Enable automatic creation of student accounts preference via the Account Security Preferences tool must be enabled in order for data to populate the log based on Student Collision Resolutions and Failures.
- The **Automatically disable student accounts** \_ **day(s) after enrollment end date** preference via the Account Security Preferences tool must be enabled in order for data to populate the log based on Student Disabled Accounts.
- The **Enable automatic creation of staff accounts** preference via the Account Security Preferences tool must be enabled in order for data to populate the log based on Staff Collision Resolutions and Failures.
- The Automatically disable accounts after staff member is no longer employed by the
  district preference via the Account Security Preferences tool must be enabled in order for
  data to populate the log based on Staff Disabled Accounts.

## Generating the User Account Automation Log

This section will describe how to generate the User Account Automation Log.



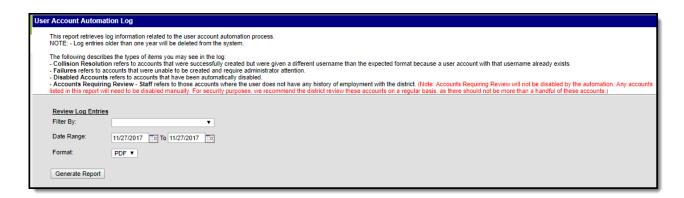


Image 3: Generate the User Account Automation Log

- 1. Select a **Filter By** option to determine what type of log entry is reported:
  - **Collision Resolution Student** Indicates which students were given an account username that was modified in order to prevent duplicate usernames within Campus.
  - **Collision Resolution Staff** Indicates which staff were given an account username that was modified in order to prevent duplicate usernames within Campus.
  - Failures Student Indicates which student accounts failed to be automatically created.
  - **Failures Staff** Indicates which staff accounts failed to be automatically created.
  - Disabled Accounts Portal Indicates which student accounts were automatically disabled via the criteria set in Account Security Preferences.
  - **Disabled Accounts Staff** Indicates which staff accounts were automatically disabled via the criteria set in Account Security Preferences.
- 2. Select a **Date Range**. Only account activity related to the Filter By criteria selected during the defined date range is reported.
- 3. Select the report **Format**.

In order to prevent time-out errors or performance issues, Campus highly suggests using the CSV format for result sets greater than 10k.

4. Click Generate Report. The report will appear in a separate window in the designated format.

# Understanding the User Account Automation Log

The following sections describe each Filter By option:

- Collision Resolution Students
- Collision Resolution Staff
- Failures Students
- Failures Staff
- Disabled Accounts Portal
- Disabled Accounts Staff
- Account Requiring Review Staff



Information presented in the User Account Automation Log is only available within Campus for a year past its event date. Attempting to generate the log for data that has occurred over a year past the date in which it happened will result in the data not appearing in the log.

#### **Collision Resolution - Students**

The Collision Resolution - Students log details all students who automatically had student accounts created but had a number appended to their username to prevent duplicate usernames.

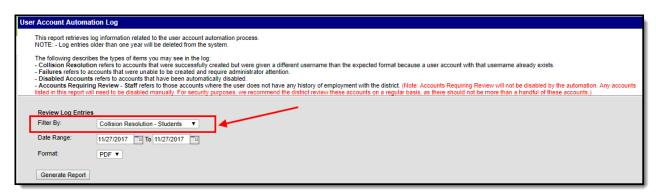


Image 4: Collision Resolution - Students

For example, the students listed in Image 5 all had a number added to their username because the system attempted to generate a username that was already taken. In cases where multiple students have duplicate usernames, the number added to the username is incremented by 1 per student to ensure no duplication.

In the image below, two students named James Smith are given modified usernames (jam.smi1, jam.smi2) because another student already had a username of 'jam.smi'.

273.0	Dis	LIC SCHOOLS trict 7 02:42:41 PM Page 1	User Account Automation Log Report Start Date: 04/01/2017 End Date: 04/28/2017			
User Type:	student Log Source	: quartzStudentAccountCreationJob Start	Timestamp: 04/27/2	2017 01:24 End Time:	stamp: 04/27/2017 01:35	
Log Type: c	ollisionResolution	Detail Message: Username collision resolution was	used while generatin	g the account		
Log Type: c	ollisionResolution	Detail Message: Username collision resolution was Resulting Username		ng the account	Resulting Username	
Log Type: c	ollisionResolution	Detail Message: Username collision resolution was	used while generatin	g the account		
Log Type: c	ollisionResolution	Detail Message: Username collision resolution was Resulting Username	used while generatin	ng the account	Resulting Username	
Log Type: c	ollisionResolution  Name  Smith, James	<b>Detail Message:</b> Username collision resolution was <b>Resulting Username</b> jam smi1	used while generatin	ng the account  Name  Smith, James	Resulting Username jam.smi2	
Log Type: c	Name Smith, James Smith, Ryan	Detail Message: Username collision resolution was  Resulting Username jam smi1 rya smi1	used while generatin	Name Smith, James Smith, Bentley	Resulting Username jam.smi2 ben.smi1	
	Name Smith, James Smith, Ryan Smith, Brandon	Detail Message: Username collision resolution was  Resulting Username jam smi1 rya smi1 bra smi1	used while generatin	Name Smith, James Smith, Bentley Smith, Kayla	Resulting Username jam.smi2 ben.smi1 kay.smi1	

Image 5: Example of the Collision Resolution - Student Log

#### **Collision Resolution - Staff**

The Collision Resolution - Students log details all staff members who automatically had staff accounts created but had a number appended to their username to prevent duplicate usernames.



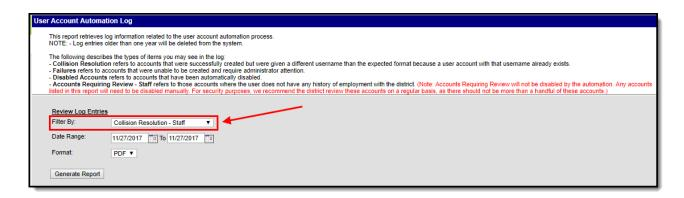


Image 6: Collision Resolution - Staff

For example, the staff listed in Image 7 all had a number added to their username because the system attempted to generate a username that was already taken. In cases where multiple staff have duplicate usernames, the number added to the username is incremented by 1 per staff to ensure no duplication.

When resolving collisions, the system will fill in missing numbers instead of adding additional numbers to user account names.

For example, if JohnDoe3 exists and JohnDoe1 gets deleted within Campus, if another John Doe is entered into Campus and has a username generated, the new John Doe would recieve JohnDoe1 instead of the system incrementing it by one to JohnDoe4.

In the image below, two staff members are given modified usernames (testerjj1, testerjj2) because another staff member already has a username of 'testerjj'.




Image 7: Example of the Collision Resolution - Staff Log

#### Failures - Students

The Failures - Students log details all student accounts which failed to automatically be created due to network/system interruptions or other system failures occurring at the time student accounts were being created.



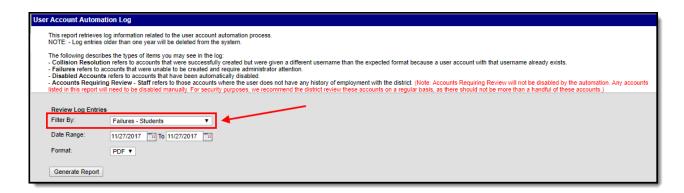


Image 8: Failures - Students

#### Failures - Staff

The Failures - Staff log details all staff accounts which failed to automatically be created due to network/system interruptions, users failing to have an email address saved within Campus, users who have the same email address as another user within Campus, or other system failures occurring at the time staff accounts were being created.

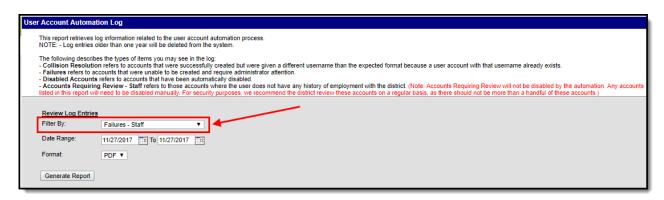


Image 9: Failures - Staff

In the example below (Image 10), issues with the Campus configuration resulted on account creation failures.

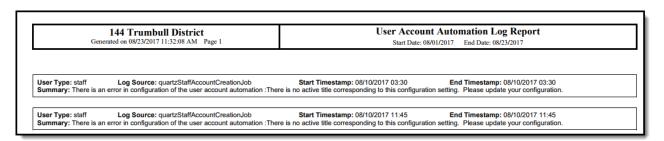


Image 10 - Example of Staff Failures

#### **Disabled Accounts - Portal**

The Disabled Accounts - Portal log details all student accounts that were automatically disabled via the criteria set in the Automatically disabled student accounts \_ day(s) after enrollment end date



preference.

- Disabled accounts are not stripped of their credentials. If an account is enabled after being disabled, the student can continue to use their same username and password.
- The disable process is not immediate and occurs overnight. In order to accurately view disabled accounts, please generate the log the day after disabling an account.
- Disabled accounts have the Disabled checkbox marked on there User Account tab. To enable the account, unmark this checkbox.
- Once a student's enrollment record is given an End Date, all parent accounts tied to the student are disabled as of the End Date unless the parent has other students tied to them who have an active or future enrollment record.

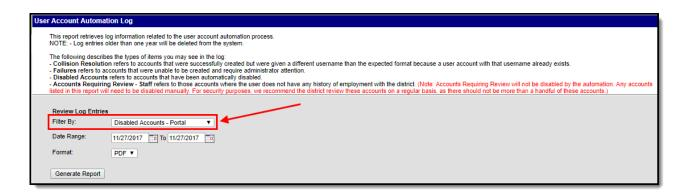


Image 11: Disabled Accounts - Portal

#### **Disabled Accounts - Staff**

The Disabled Accounts - Staff log details all student accounts that were automatically disabled via the **Automatically disable accounts after staff member is no longer employed by the district** preference.

- Disabled accounts are not stripped of their credentials. If an account is enabled after being disabled, the staff member can continue to use their same username and password.
- The disable process is not immediate and occurs overnight. In order to accurately view disabled accounts, please generate the log the day after disabling an account.
- Disabled accounts have the Disabled checkbox marked on there User Account tab. To enable the account, unmark this checkbox.

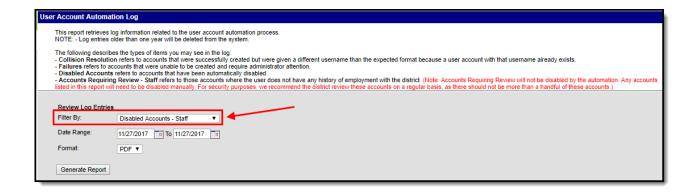




Image 12: Disabled Accounts - Staff

Below is an example of the log displaying recently disabled staff accounts.

144 Trumbull District Generated on 08/23/2017 11:38:53 AM Page 1	User Account Automation Log Report Start Date: 08/01/2017 End Date: 08/23/2017						
User Type: staff Log Source: autoDisableStaff Start Tin Summary: There were 2/2 accounts successfully disabled for staff.	nestamp: 08/03/2017 13:06						
Log Type: disableStaff Detail Message: The staff account for this account was	disabled based on the values configured on the Account Security Settings page.						
Person ID Name	Person ID Name						
50191 JJStaffdisable, Scenario3	50207 Tester, JJStaff						
User Type: staff Log Source: autoDisableStaff Start Tin Summary: There were 1/1 accounts successfully disabled for staff.	nestamp: 08/03/2017 13:37 End Timestamp: 08/03/2017 13:37						
Log Type: disableStaff  Detail Message: The staff account for this account was disabled based on the values configured on the Account Security Settings page.							
Person ID         Name           50218         Tester, JJDuplicate J							

Image 13: Example of Disabled Accounts

### **Account Requiring Review - Staff**

The Account Requiring Review - Staff log details all staff user accounts which have no employment records (district employment or district assignment records). Because user accounts with no employment records are not disabled via the **Automatically disable accounts after staff** member is no longer employed by the district preference, it is important users regularly review this log to ensure the right accounts are active and manually deactivate any accounts found to be erroneous or in need of deactivation.

- To manually disable a user account, mark the Disabled checkbox on the User Account tab.
- Disabled accounts are not stripped of their credentials. If an account is enabled after being disabled, the staff member can continue to use their same username and password.

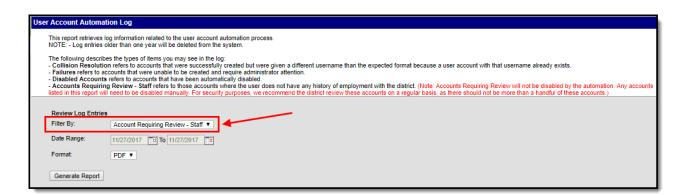


Image 14: Account Requiring Review - Staff

Below is an example of the log displaying staff accounts which have no employment history (district employment or district assignment records).



<b>070280000 Unified School District</b> Generated on 11/27/2017 03:28:28 PM Page 1			Staff Accounts Requiring Review				
Person ID	Username	Name	Last Login   F	Person ID Username	Name	Last Login	

Image 15: Example of Staff Accounts Requiring Review