

BIE Section 504

Last Modified on 10/22/2022 10:14 am CDT

BIE Section 504 Tool Rights | BIE Section 504 Ad hoc Reporting Fields | Enter BIE Section 504 Information | End a BIE Section 504 Record | Print a BIE Section 504 Summary Report | Manage Upload Documents

Classic View: Student Information > Program Participation > BIE Section 504

New Look of Campus View: Student Information > Federal Programs > BIE Section 504

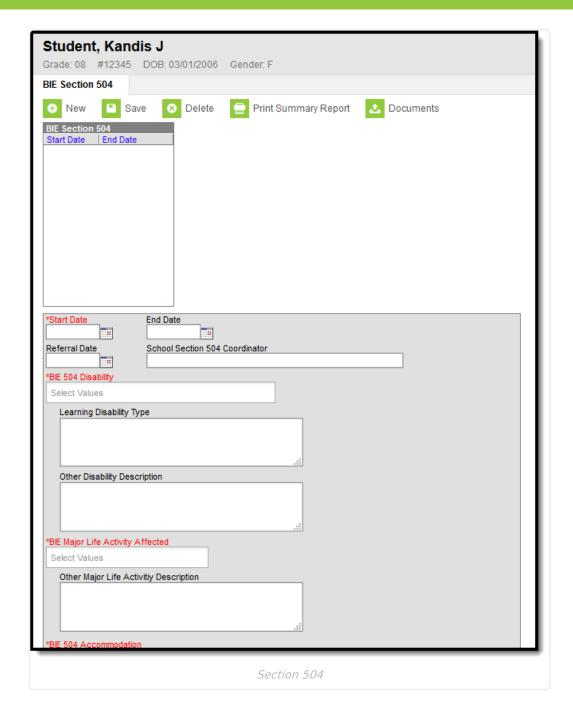
Search Terms: BIE Section 504

The BIE Section 504 tool records the academic accommodations a student in a 504 Program is receiving to enhance learning functions specific to their needs. Students participating in a 504 Program must be reevaluated every three years and may only be allowed in one 504 program at a time. A history of prior 504 Program participation is tracked by program start and end dates and will print in the Summary Report.

See the core Section 504 article for additional information.

This tool is only available to BIE District Edition and NASIS State Edition users.





BIE Section 504 Tool Rights

Tool rights must be assigned to this tab.

Users with at least Read and Add tool rights are able to create and save new records. Only users with Write tool rights are able to edit or end existing open records.

Classic Path: Student Information > Program Participation > BIE Section 504

New Campus Look Path: User Management > User Accounts > Tool Rights > Student

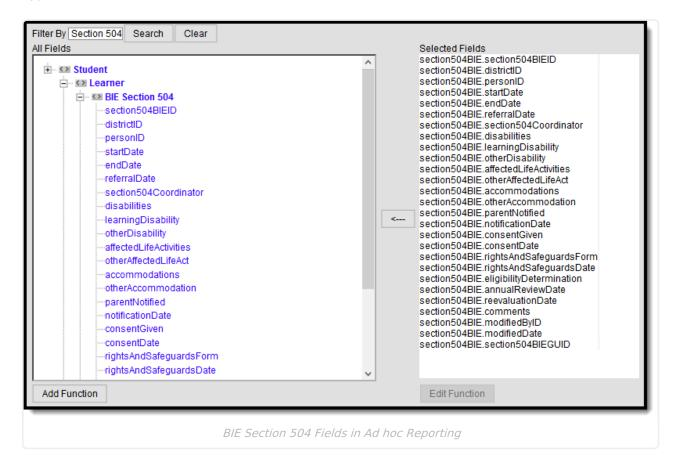


Information > Federal Programs > BIE Section 504

Read	Write	Add	Delete
Allows the user to view BIE Section 504 records.	Allows the user to view and edit existing BIE Section 504 records.	Allows the user to add new records, edit existing records and view BIE Section 504 records.	Allows the user to delete records, edit records, add new records and view BIE Section 504 records.

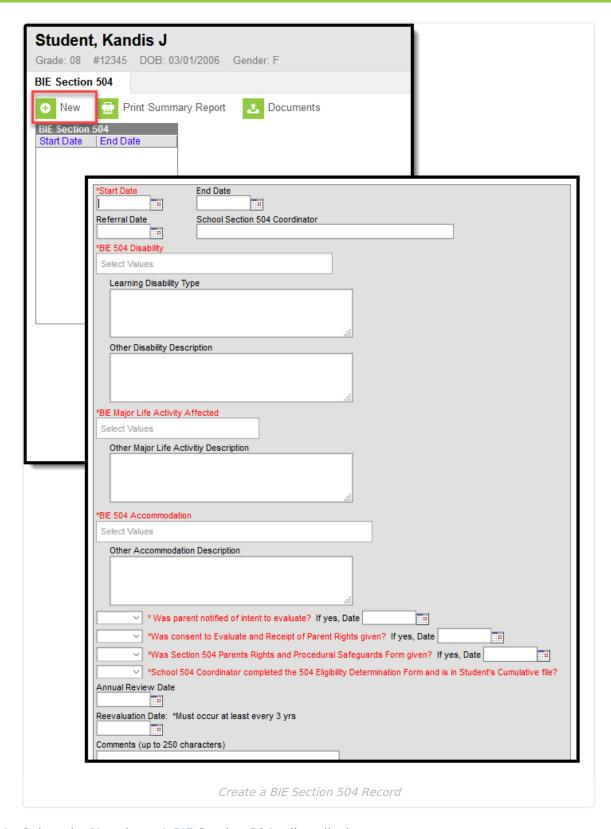
BIE Section 504 Ad hoc Reporting Fields

Create a report that pulls BIE Section 504 fields in the Filter Designer using the *Student* Data Type. BIE Section 504 fields are located in Student > Learner > BIE Section 504.



Enter BIE Section 504 Information





- 1. Select the ${\it New}$ icon. A BIE Section 504 editor displays.
- 2. Enter the **Start Date** of the BIE 504 record.

0

- 3. Enter all **BIE 504 Disability** values that apply to the student by clicking within the editor box and selecting from the pre-populated list.
 - Learning Disability Type is required when a BIE 504 Disability of "Learning Disability" is selected.



Other Disability Description is required when a BIE 504 Disability of "Other" is selected.

Text fields have a maximum character limit of 100

- 4. Enter all **BIE Major Life Activity Affected** values that apply to the student by clicking within the editor box and selecting from the pre-populated list.
 - Other Major Life Activity Description is required when BIE Major Life Activity Affected of "Other" is selected.
- 5. Enter all **BIE 504 Accommodation** values that apply to the student by clicking within the editor box and selecting from the pre-populated list.
 - Other Accommodation Description is required when the following BIE 504 Accommodations are selected:
 - Other Teaching Strategy
 - Other Area/Safety Precaution
 - Other Facility Alteration
 - Other Auxillary Aids and Services
- 6. Select **Y:Yes or N:No** to "Was parent notified of intent to evaluate?"
 - If 'Yes' enter date of guardian notification.
- 7. Select Y:Yes or N:No to "Was consent to Evaluate and Receipt of Parent Rights given."
 - If 'Yes' enter date consent was received.
- 8. Select **Y:Yes or N:No** to "Was Section 504 Parent Rights and Procedural Safeguards Form given?"
 - If 'Yes' enter date form was given.
- Select Y:Yes or N:No to "School 504 Coordinator completed the 504 Eligibility Determination Form and is in Student's Cumulative file?"
- 10. Enter an Annual Review Date to assess student needs are met.
- 11. Enter a Reevaluation Date.

Students must be reevaluated every three years.

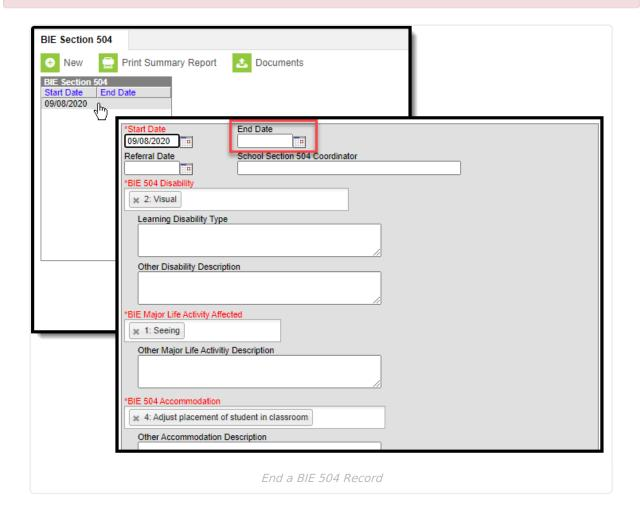
- 12. Enter any additional **Comments** not to exceed 250 characters. Comments will print on the Summary Report.
- 13. Click the **Save** icon when finished.

End a BIE Section 504 Record

To end a 504 Program for a student, begin by selecting the active record to display the BIE Section 504 editor. When the editor displays enter a date in the End Date field and click save.



BIE 504 Programs cannot overlap. Prior to creating a new 504 record for a student, end date the active record first.



Print a BIE Section 504 Summary Report

Click the **Print Summary Report** icon to generate a PDF view of the BIE Section 504 record(s) for a student. A history of all records will print.



19-20 Northwest High School

Generated on 10/08/2020 10:06:05 AM Page 1 of 1

Student, Allen - BIE Section 504 Summary

Grade: 09 State ID:

Start Date	End Date	BIE 504 Disability	Comments
01/02/2020		7	test sync
01/01/2019	01/01/2020	1, 2, 3, 4, 5, 6, 7, 8, 9, 10, 11, 12, 13, 14, 15, 16, 17, 18, 19, 20, 21	Comments display here.

BIE Section 504 Summary Report

Manage Upload Documents

To view documents, click the **Documents** button on the action bar. Users with the appropriate tool rights may also complete the following tasks.

- Upload Documents
- Delete Documents
- Replace Documents
- Edit a Document Name or File Description
- Download Documents