

# SPED IEP Interchange - Special Education Child (Colorado)

Last Modified on 10/22/2022 10:15 am CDT

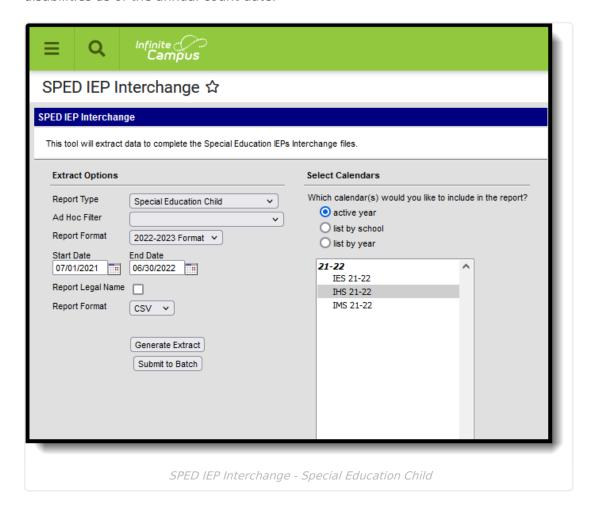
Report Logic | Report Editor | Generate the Report | Report Layout

Classic View: CO State Reporting > Data Pipeline > SPED IEP Interchange > Special Education

Child

Search Terms: SPED IEP Interchange

The Special Education Child Report captures and verifies the attributes of students who have disabilities as of the annual count date.



# **Report Logic**

At least one of the following must be true in order for a student to be reported:

- At least one date (Special Education Start Date, Special Education End Date) falls within the reporting period.
- The student has an active and locked IEP AND at least one date of the plan falls within the reporting period.



• The student has an active and locked Evaluation AND the Effective Date of the evaluation falls within the reporting period.

Only one record per administrative unit code reports for the student.

This report does not include students who have an ILP or other plan type that is not an IEP.

Records are not included when:

- The student's enrollment record is marked as a No Show.
- The enrollment record is marked as State Exclude.
- The Grade Level of enrollment is marked as State Exclude.
- The Calendar selected is marked as State Exclude.

### **Report Editor**

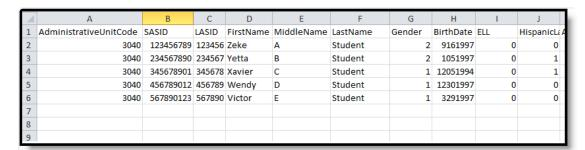
Field	Description
Report Type	Selection determines the Special Education Interchange report that generates. Choose <b>Special Education Child</b> .
Ad hoc Filter	Select a saved ad hoc filter to only include those students in the filter in the report, assuming those students meet the reporting logic and business rules of this report.
Report Format	Determines which report format is used. When selecting a 2021-22 calendar, choose the 2021-2022 format; when selected a 2022-23 calendar, select the 2022-2023 format.
Start Date/End Date	The entered date is auto-populated to the current first and last dates of the selected calendar in the Campus toolbar. Students who have an Evaluation or IEP during the entered date range, even when the enrollment record is ended during the date range, are included on the report.
Report Legal Name	When marked, the student's name and gender report from the Protected Identity Information section on the student's Identities record.
Report Format	This report can be generated in either CSV or HTML formats.
Calendar Selection	At least one calendar needs to be selected in order to generate the report.  Reports can be selected by Active Year, School or Year.
Report Generation	Use the <b>Generate Report</b> button to display the results of the report immediately. Use the <b>Submit to Batch</b> option to determine when the report generates. Submit to Batch is helpful when generating the report for multiple calendars and a large range of dates.

### **Generate the Report**

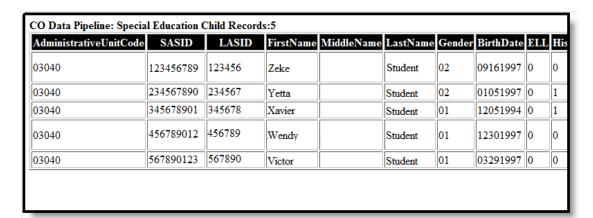
1. Select the **Special Education Child** option from the **Report Type** field.



- 2. If desired, select students from an existing **Ad hoc Filter**.
- 3. Select the desired **Report Format Layout 2021-2022** or **2022-2023.**
- 4. Enter the desired **Start and End Dates**.
- 5. Mark the **Report Legal Name**, if desired.
- 6. Select the Report Format of the report.
- 7. Select the **Calendar(s)** from which to report information.
- 8. Click the **Generate Extract** button or the **Submit to Batch** button. The report displays in the desired format.



Special Education Child Report, CSV Format



Special Education Child Report, HTML Format

## **Report Layout**

Data Element	Description	Location
Administrative Unit	The Administrative Unit Code assigned to the school by the Colorado Department of Education. This code is entered on the School tab.  Numeric, 5 digits	System Administration > Resources > School > School Detail > Admin Unit Code School.adminUnitCode



Data Element	Description	Location
LASID	The district-defined local student ID.  Numeric, 10 digits	Census > People > Demographics > Person Identifiers > Local Student Number Person.studentNumber
SASID	The unique 10 digit number assigned to each student by the Colorado Department of Education.  Numeric, 10 digits	Census > People > Demographics > Person Identifiers > Student State ID  Person.stateID
First Name	Reports the student's first name.  When the Report Legal Name checkbox is marked, the student's First Name reports from the Legal First Name field.  Alphanumeric, 30 characters	Census > People > Demographics > Person Information > First Name  Identity.first Name  Census > People > Identities > Protected Identity Information > Legal First Name  Identity.legalFirstName
Middle Name	Reports the student's middle name.  Alphanumeric, 30 characters	Census > People > Demographics > Person Information > Middle Name  Identity.middleName  Census > People > Identities > Identities Editor > Middle Name  Identity.legalMiddleName
Last Name	Reports the student's last name.  When the Report Legal Name checkbox is marked, the student's Last Name reports from the Legal Last Name field.  Alphanumeric, 50 characters	Census > People > Demographics > Person Information > Last Name  Identity.last Name  Census > People > Identities > Protected Identity Information > Legal Last Name  Identity.legalLastName



Data Element	Description	Location
Gender	Reports the student's gender.  • 01 - Female  • 02 - Male  When the Report Legal Name checkbox is marked, the student's Gender reports from the Legal Gender field.  Numeric, 2 digits	Census > People > Demographics > Person Information > Gender  Identity.gender  Census > People > Identities > Protected Identity Information > Legal Gender  Identity.legalGender
Birth Date	The student's date of birth.  Date field, 8 characters (MMDDYYYY)	Census > People > Demographics > Person Information > Birth Date  Identity.birthDate  Census > People > Identities > Identities Editor > Birth Date
ELL	Indicates if the student is Limited English Proficient (LEP) or an English Language Learner (ELL).  The most recently created LEP Services record with an End Date equal to or greater than the Effective Date entered on the Report Editor reports as follows:  • If the LEP State Services Code is ESLNEP, BLINEP, ESLLEP, BLILEP, BLIFEP or ESLFEP, a value of 1 reports.  • Otherwise, a value of 0 reports.  Numeric, 1 digit	Student Information > General > Program Participation > LEP > LEP Services Lep.LEP



Data Element	Description	Location
Puerto Rican, South or Central American or other Spanish culture of origin, regardless of race.	ethnicity of Hispanic/Latino. This includes students of Cuban, Mexican, Puerto Rican, South or Central American or other Spanish culture or	Census > People > Demographics > Person Information > Race Ethnicity > Is the Individual Hispanic/Latino?  Identity.hispanicEthnicity
	field reports 1. If not, this field reports 0.  Numeric, 1 digit	Census > People > Identities > Identities Editor > Race/Ethnicity > Is the Individual Hispanic/Latino?
American Indian or Alaskan Native	Indicates if the student has a race ethnicity of American Indian or Alaskan Native. If yes, this field reports as 1. If not, this field reports 0.  Numeric, 1 digit	Census > People > Demographics > Person Information > Race Ethnicity > American Indian or Alaskan Native Identity.raceEthnicity
		Census > People > Identities > Identities Editor > Race/Ethnicity > American Indian or Alaskan Native
Asian	Indicates if the student has a race ethnicity of Asian. If yes, this field reports 1. If not, this field reports 0.	Census > People > Demographics > Person Information > Race Ethnicity > Asian
	Numeric, 1 digit	Identity.raceEthnicity
		Census > People > Identities > Identities Editor > Race/Ethnicity > Asian
Black or African American	Indicates if the student has a race ethnicity of Black or African American. If yes, this field reports 1. If not, this field reports 0.	Census > People > Demographics > Person Information > Race Ethnicity > Black or African American
	Numeric, 1 digit	Identity.raceEthnicity
		Census > People > Identities > Identities Editor > Race/Ethnicity > Black or African American



Data Element	Description	Location
White	Indicates if the student has a race ethnicity of White. If yes, this field reports 1. If not, this field reports 0.	Census > People > Demographics > Person Information > Race Ethnicity > White
	Numeric, 1 digit	Identity.raceEthnicity
		Census > People > Identities > Identities Editor > Race/Ethnicity > White
Native Hawaiian or Other Pacific Islander	Indicates if the student has a race ethnicity of Native Hawaiian or Other Pacific Islander. If yes, this field reports 1. If not, this field reports 0.	Census > People > Demographics > Person Information > Race Ethnicity > Native Hawaiian or Other Pacific Islander
	Numeric, 1 digit	Identity.raceEthnicity
		Census > People > Identities > Identities Editor > Race/Ethnicity > Native Hawaiian or Other Pacific Islander
Student's District of Residence	Reports the four-digit code of the school where the student resides.  If this field is null or is less than four	Student Information > General > Enrollments > State Reporting Fields > Resident District or State
	digits, the value reports from the State District Number field.	Enrollment.residentDistrict
	Numeric, 4 digits	
Parents Resident or Non- Resident Students State	Reports the two-character state code if the Resident District or State field is populated with a two-digit state code. Otherwise, the field reports 00.  Numeric, 2 digits	Student Information > General > Enrollments > State Reporting Fields > Resident District or State Enrollment.residentDistrict



Data Element	Description	Location
District Parents Residence	Reports the four-digit code indicating the student's district of residence if the field is populated. Otherwise, the field reports 0000.	Student Information > General > Enrollments > State Reporting Fields > Resident District or State
	This field does NOT report in the 2022-2023 Format.  Numeric, 4 digits	Enrollment.residentDistrict

#### **Previous Versions**

SPED IEP Interchange - Special Education Child (Colorado) [.2128 - 2227]