

EL Screener Extract (Illinois)

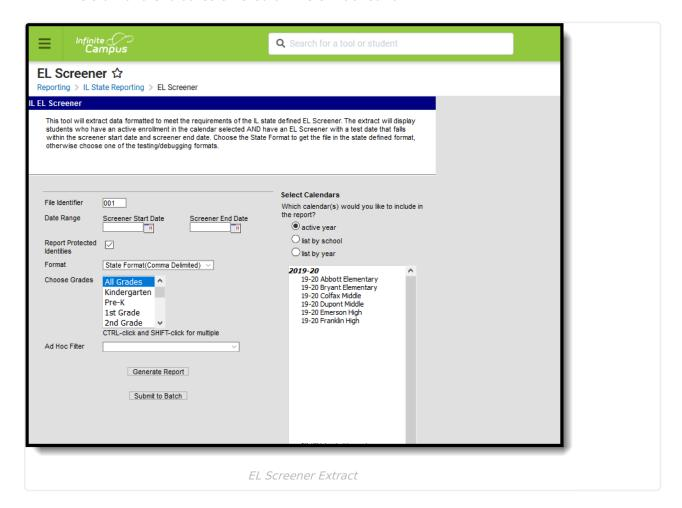
Last Modified on 10/22/2022 10:18 am CDT

Report Logic | Assessment Setup | Report Editor | Generate the Report | Report Layout

Classic Path: IL State Reporting > EL Screener

Search Terms: EL Screener

The EL Screener Extract reports students who have at any time had an active enrollment in the selected calendar AND who have EL Screener Information populated in the Student Assessment tab within the start and end dates entered on the extract editor.



Report Logic

Students who have entries for the following assessments AND the testing date must fall within the selected start and end dates on the Extract Editor AND who have at any time an active enrollments in the selected calendar:





Code	Test Name
02	Pre-LAS 2000 (Pre-K)
03	ELTPS (Pre-K)
04	Other ELPT (Pre-K)
05	Checklist (Pre-K)
06	Interview (Pre-K)
07	Observation (Pre-K)
08	Other Process (Pre-K)
09	MODEL
10	W-APT
11	Access for ELLs Test Results from Another State
12	Other State Assessment Results
13	Private School Student
14	WIDA Screener Online
15	WIDA Screener Paper
98	Provisional Screener
99	Erroneous

Assessment Setup

Assessment setup is required in order for this extract to generate accurately. See the EL Screener Test Setup documentation for detailed information.

The **Subject** of the test must be defined as one of the following:

Code	Name
L	Listening
S	Speaking
R	Reading
w	Writing



Code	Name
Lit	Literacy
0	Oral
С	Composite



For any field that pertains to the Raw Score in the Pre-IPT Test, the following scale is used to convert numeric scores to alphabetic representations:

- 1 = A
- 2 = B
- 3 = C



- 4 = D
- 5 = E

A Parent Test that includes the name of the test (Pre-IPT, Checklist, etc.) and Child Tests that reports the score selection (Raw Score and Result) and the Subjects of the test (Pre-IPT Composite, Pre-IPT Listening, etc.) are required for each test and subject.

- Test Taken and Test Date report from the Parent Test
- Raw Score and Scale Score report from the Child Test

Report Editor

The following fields are available on the EL Screener Extract Editor.

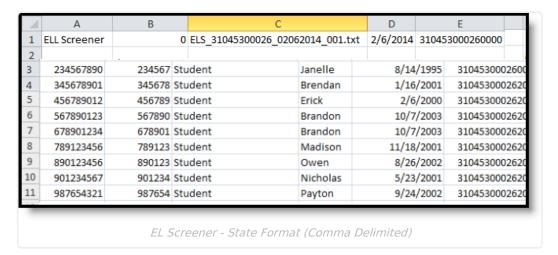
Field	Description
File Identifier	Number attached to the file name, differentiating the file from other EL Screener Extract files generated.
Date Range	Entered dates are used to narrow the students included. Dates are entered in <i>mmddyy</i> format or use the calendar icon to select a date.
Report Protected Identities	When marked, student identity information (last name, first name, etc.) reports from the Protected Identity Information fields.
Format	The report can be generated in the State Format (comma delimited), HTML or Tab Delimited. Use the HTML or Tab Delimited to review student data prior to submitting the extract to the state in the State Format.
Choose Grades	Select the grade levels of enrollment to include in the extract.
Ad hoc Filter	Select a saved Ad hoc Filter that includes particular students to use in the generation of the report.
Calendar Selection	Select the school calendars to include in the report. At least one must be selected. The calendar chosen in the Campus toolbar is automatically selected. Additional calendars may be chosen.
Report Generation	Click the Generate Report button to display the report immediately. Or, use the Submit to Batch button to select when the report generates.

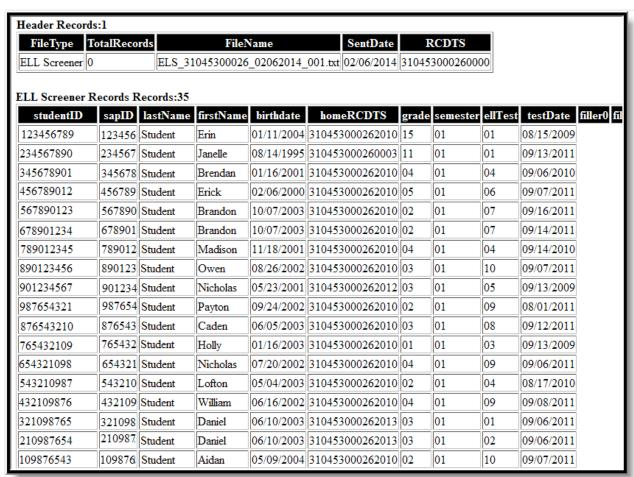
Generate the Report

- 1. Enter the **Date Range** of the report.
- 2. If desired, mark the **Report Protected Identities** checkbox.
- 3. Select the desired **Format** of the report.
- 4. Select the **Grade Levels** to include in the report.
- 5. Select the **Ad hoc Filter** to include in the report.
- 6. Select the **Calendars** to include in the report.



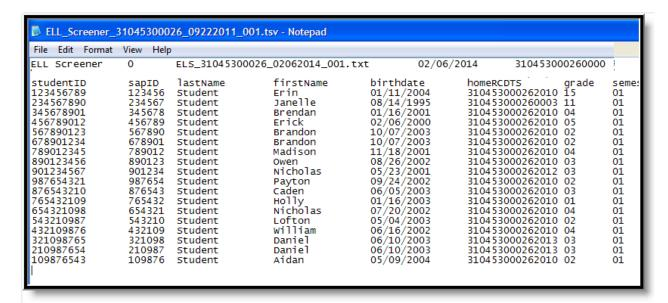
7. Click the **Generate Report** button or the **Submit to Batch** button. The report will generate in a new window in the selected format.





EL Screener - HTML





EL Screener - Tab Delimited

Report Layout

Header Layout

Element	Description	Type, Format and Length	Campus Database	Campus Application
File Type	The name of the extract being generated. This always report a value of EL Screener .	N/A	N/A	N/A
Total Records	The total amount of records generated.	Numeric	N/A	N/A
File Name	ELSD_RCDT or District Name_Date (mmddyyy)_File Identifier (i.e.,ELS_RCDT_date_file identifier.stateformat) This must be the same file name used for the actual file name when the save as action is performed.	N/A	N/A	N/A
File Date	The date the extract was generated.	MMDDYYYY	N/A	N/A



Element	Description	Type, Format and Length	Campus Database	Campus Application
RCDTS	The Region-County- District-Type-School code that uniquely identifies the school generating the extract.	RRCCCDDDDD TTSSSS, 15 characters	district.districtID; district.county; district.region; school.number;	System Administration > Resources > District Information > State District Number, Type, Region Number, County; System Administration > Resources > School > State School Number;

Extract Layout

Element	Description	Type, Format and Length	Campus Database	Campus Location
Student ID	State-assigned student identification number.	Numeric, 9 digits	Person.stateID	Census > People > Demographics > Person Identifiers > State ID
SAP ID	District-assigned student identification number.	Numeric, 6 digits	Person.student Number	Census > People > Demographics > Person Identifiers > Student Number



Element	Description	Type, Format and Length	Campus Database	Campus Location
Legal Last Name	Student's legal last name. When the Report Protected Identities checkbox is marked on the report editor, the student's last name reports from the Legal Last Name field if populated.	Alphanumeric, 50 characters	Identity.lastName Identity.legalLastName	Census > People > Identity Information > Last Name Census > People > Identities > Protected Identity Information > Legal Last Name
Legal First Name	Student's legal first name. When the Report Protected Identities checkbox is marked on the report editor, the student's first name reports from the Legal First Name field if populated.	Alphanumeric, 50 characters	Identity.firstName Identity.LegalfirstName	Census > People > Identity Information > First Name Census > People > Identities > Protected Identity Information > Legal First Name
Birth Date	Student's date of birth	Date field, 10 characters MM/DD/YYYY	Identity.birthDate	Census > People > Demographics > Person Information > Birth Date



Element	Description	Type, Format and Length	Campus Database	Campus Location
Home	The Region-County-District-Type-School code that uniquely identifies the school generating the extract.	Numeric, 15 digits	District.number School.number Enrollment.resident District	System Administration > Resources > District Information > District Number System Administration > Resources > School > School Number Student Information > General > Enrollments > State Reporting Fields > Resident District
Grade	Student's grade level of enrollment	Alphanumeric, 2 characters	Enrollment.grade	Student Information > General > Enrollments > General Enrollment Information > Grade Level



Element	Description	Type, Format and Length	Campus Database	Campus Location
Semester	Reports the start date of the student's primary enrollment in which the Screener test was taken by the student. • If enrollment start date is between July to December, reports 01 • If enrollment start date is between January to June, reports 02.	Numeric, 2 digits	Enrollment.startDate	Student Information > General > Enrollments > General Enrollment Information > Start Date
EL Test	Type of EL Screener test administered to the student, used to identity to the state which test was chosen for that particular student. See list of Test Names in the Report Logic section.	Numeric, 2 digits	Test.Name	Assessment > Test Setup > Tests > Test Detail > Code
Test Date	Date the EL Screener test was taken.	Date field, 10 characters MM/DD/YYYY	Test.Date	Assessment > Test Setup > Tests > Test Detail > Test Date
FILLER	N/A	N/A	N/A	N/A
FILLER	N/A	N/A	N/A	N/A
FILLER	N/A	N/A	N/A	N/A
FILLER	N/A	N/A	N/A	N/A



Element	Description	Type, Format and Length	Campus Database	Campus Location
Listening Raw	Provides the raw score the student received for the listening portion of the EL Screener Test. Raw score values, pulled from the child test, report whole numbers between 0-99. If a user places a number outside 0-99, the report displays a null value. If a user places a decimal value between 00-99, the report will cut the decimal (17.58 raw score reports as 17).	Numeric, 2 digits	TestScore.raw Score	Student Information > General > Assessments > Assessment Editor > Listening Raw Score
Listening Proficiency	Provides the result score the student received in the listening portion of the EL Screener Test. Proficiency scores, pulled from the Result Code associated with the child test, display the result code exactly as it appears in the assessment.	Numeric, 3 digits X.X	TestScore.result	Student Information > General > Assessments > Assessment Editor > EL Screener Listening Result Code



Element	Description	Type, Format and Length	Campus Database	Campus Location
Speaking Raw	Provides the raw score the student received for the speaking portion of the EL Screener Test. Raw score values, pulled from the child test, report whole numbers between 0-99. If a user places a number outside 0-99, the report displays a null value. If a user places a decimal value between 00-99, the report will cut the decimal (17.58 raw score reports as 17).	Numeric, 2 digits	TestScore.raw Score	Student Information > General > Assessments > Assessment Editor > Speaking Raw Score
Speaking Proficiency	Provides the result score the student received in the speaking portion of the EL Screener Test. Proficiency scores, pulled from the Result Code associated with the child test, display the result code exactly as it appears in the assessment.	Numeric, 3 digits X.X	TestScore.result	Student Information > General > Assessments > Assessment Editor > EL Screener Speaking Result Code



Element	Description	Type, Format and Length	Campus Database	Campus Location
Reading Raw	Provides the raw score the student received for the reading portion of the EL Screener Test. Raw score values, pulled from the child test, report whole numbers between 0-99. If a user places a number outside 0-99, the report displays a null value. If a user places a decimal value between 00-99, the report will cut the decimal (17.58 raw score reports as 17).	Numeric, 2 digits	TestScore.raw Score	Student Information > General > Assessments > Assessment Editor > Reading Raw Score
Reading Proficiency	Provides the result score the student received in the reading portion of the EL Screener Test. Proficiency scores, pulled from the Result Code associated with the child test, display the result code exactly as it appears in the assessment.	Numeric, 3 digits X.X	TestScore.result	Student Information > General > Assessments > Assessment Editor > EL Screener Reading Result Code



Element	Description	Type, Format and Length	Campus Database	Campus Location
Writing Raw	Provides the raw score the student received for the writing portion of the EL Screener Test. Raw score values, pulled from the child test, report whole numbers between 0-99. If a user places a number outside 0-99, the report displays a null value. If a user places a decimal value between 00-99, the report will cut the decimal (17.58 raw score reports as 17).	Numeric, 2 digits	TestScore.rawS core	Student Information > General > Assessments > Assessment Editor > Writing Raw Score
Writing Proficiency	Provides the result score the student received in the writing portion of the EL Screener Test. Proficiency scores, pulled from the Result Code associated with the child test, display the result code exactly as it appears in the assessment.	Numeric, 3 digits X.X	TestScore.result	Student Information > General > Assessments > Assessment Editor > EL Screener Writing Result Code
Literary Proficiency	Provides the result score the student received in the literary portion of the EL Screener Test. Proficiency scores, pulled from the Result Code associated with the child test, display the result code exactly as it appears in the assessment.	Numeric, 3 digits X.X	TestScore.result	Student Information > General > Assessments > Assessment Editor > EL Screener Literary Result Code



Element	Description	Type, Format and Length	Campus Database	Campus Location
Oral Proficiency	Provides the result score the student received in the oral portion of the EL Screener Test. Proficiency scores, pulled from the Result Code associated with the child test, display the result code exactly as it appears in the assessment.	Numeric, 3 digits X.X	TestScore.result	Student Information > General > Assessments > Assessment Editor > EL Screener Oral Result Code
Overall Proficiency	Provides the result score the student received overall in the EL Screener Test. Proficiency scores, pulled from the Result Code associated with the child test, display the result code exactly as it appears in the assessment.	Numeric, 3 digits X.X	TestScore.result	Student Information > General > Assessments > Assessment Editor > EL Screener Composite Result Code
LEP Status	Reports the final status of the EL (LEP) determination made by the district. If the student has or had an active EL record with a status of EL or Exited EL within the calendar selected in the extract editor, 01 is reported. Otherwise, 02 is reported.	Numeric, 2 digits	LEP.status	Student Information > Programs > English Learners (EL)