

Assessment Pre-ID Extract - DLM-AA Pre-ID Report Type (Illinois)

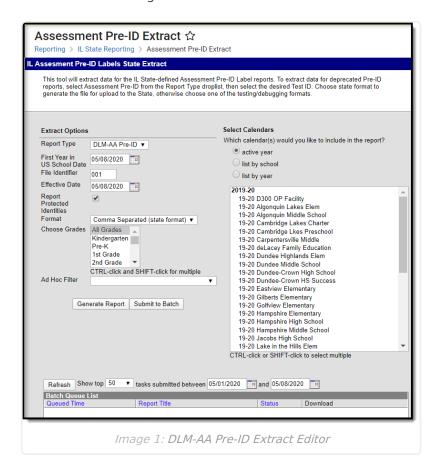
Last Modified on 10/22/2022 10:18 am CDT

Report Logic | Report Editor Details | Generate the Report | Assessment Pre-ID Extract Examples | DLM-AA Pre-ID Extract Layout

Classic Path: IL State Reporting > Assessment Pre-ID Extract> Report Type: DLM-AA Pre-ID

Search Terms: Assessment Pre-ID Extract

The DLM-AA Pre-ID Extract replaces the Illinois Alternate Assessment Extract. The DLM-AA is an adaptive computer-based assessment for students who have the most significant cognitive disabilities and is aligned to the Common Core Essential Elements in ELA and Math.



Report Logic

All students who have an active primary enrollment as of the effective date and who meet the following requirements are included in the report:

- Students must be enrolled in a State Grade of 03-12.
- The enrollment record must have the IL Alt Assessment checkbox marked.
- If there is more than one enrollment that meets these requirements, the enrollment with the most recent start date reports.



• Enrollments marked as No Show or State Exclude do not report.

Report Editor Details

The following fields are available for selection:

Field	Description
Report Type	Selection determines which Pre-ID Extract generates. Choose DLM-AA Pre-ID .
First Year in US School Date	Entered date returns students who were first enrolled in a US School on or after this date. It defaults to the current date, but can be modified by typing in <i>mmddyy</i> format or using the calendar icon to select a date.
File Identifier	This field is reported each time the district submits an extract. This number will default to 001 and increase sequentially.
Effective Date	The entered date is used to include students who are actively enrolled in the selected calendars as of that date.
Report Protected Identities	When marked, student identity information (last name, first name, etc.) reports from the Protected Identity Information fields.
Format	This extract can be generated in the State Format (Comma Separated), HTML or XML. Use the State Format option after data has been reviewed for accuracy in one of the other formats.
Choose Grades	Selection indicates which grade level of enrollment will be returned in the extract. Choose All Grades to include enrollments from all grade levels.
Ad hoc Filter	Select an existing Ad hoc filter to further limit the students included. Only those students meeting the criteria of the selected Ad hoc filter and the report logic will be included in the report. If a grade level and an Ad hoc filter is selected, only students who are in the selected Grade Level and in the Ad hoc Filter will be included on the report.
Select Calendars	At least one calendar needs to be selected in order to generate the report. Calendars can be selected by the Active Year, by School or by Year. If a calendar is selected in the Campus toolbar, that calendar is automatically selected.
Report Generation	Use the Generate Extract button to immediately display the results of the extract. For a larger data set, use the Submit to Batch button. This allows the selection of a specific time in which the extract generates (after school hours). See the Batch Queue article for more information.



Generate the Report

- 1. Select the **DLM-AA Pre-ID Report Type**.
- 2. Enter the **First Year in US School Date** in *mmddyy* format, or use the calendar icon to select a date.
- 3. Enter the appropriate File Identifier.
- 4. Enter an **Effective Date** in *mmddyy* format, or use the calendar icon to select a date.
- 5. If desired, mark the Report Protected Identities checkbox.
- 6. Select the appropriate **Format** in which to generate the report.
- 7. Select the appropriate **Grade levels** to include on the report.
- 8. If necessary, select an Ad hoc Filter.
- 9. Select the appropriate **School Calendars** for which to generate this report.
- 10. Click the **Generate Report** button or the **Submit to Batch** button. The report will appear in a new window in the chosen format.

The report sorts in Last Name, First Name, State ID order.

Assessment Pre-ID Extract Examples

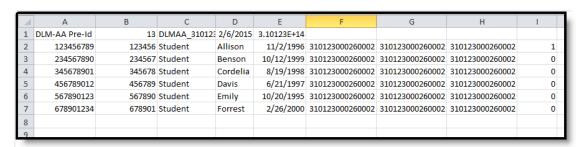


Image 2: DLM-AA Pre-ID Extract - State Format (Comma Separated)

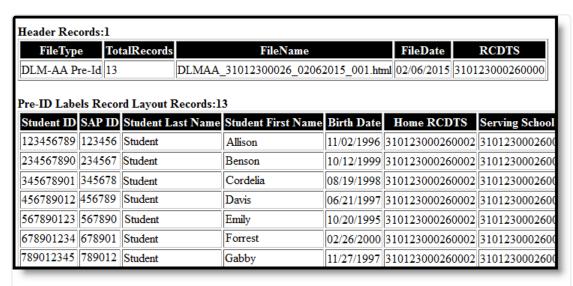


Image 3: Assessment Pre-ID Extract - HTML



Image 4: Assessment Pre-ID Extract - XML

DLM-AA Pre-ID Extract Layout

Data Element	Description	Type, Format and Length	Campus Database	Campus Application
Student ID	Student ISBE- assigned student number.	Numeric, 9 digits	Person.stateID	Census > People > Demographics > Person Identifiers > State ID
SAP ID	Student ID number used by the school.	Numeric, 9 digits	Person.studentNumber	Census > People > Demographics > Person Identifiers > Student Number



Data Element	Description	Type, Format and Length	Campus Database	Campus Application
Student Last Name	Student's last name. When the Report Protected Identities checkbox is marked on the report editor, the student's last name reports from the Legal Last Name field if populated.	Alphanumeric, 50 characters	Identity.legalLastName	Census > People > Identity Information > Last Name Census > People > Identities > Protected Identity Information > Legal Last Name
Student First Name	Student's first name. When the Report Protected Identities checkbox is marked on the report editor, the student's first name reports from the Legal First Name field if populated.	Alphanumeric, 50 characters	Identity.firstName Identity.LegalFirstName	Census > People > Identity Information > First Name Census > People > Identities > Protected Identity Information > Legal First Name
Birth Date	Student's birthday.	Date, 10 characters mm/dd/yyyy	Identity.birthDate	Census > People > Demographics > Person Information > Birth Date



Data Element	Description	Type, Format and Length	Campus Database	Campus Application
RCDTS For Home School	Combination of student's resident school and resident district numbers.	Numeric, 15 digits	Enrollment.residentDistrict	System Administration > Resources > District Information > District Info System Administration > Resources > School > School Editor > School Editor > School Detail Student Information > General > Enrollments > State Reporting Fields > Home District and Home School



Data Element	Description	Type, Format and Length	Campus Database	Campus Application
RCDTS For Serving School	Combination of student's serving school and serving district numbers.	Numeric, 15 digits	Enrollment.servingSchool Enrollment.servingRCDTS	System Administration > Resources > District Information > District Info System Administration > Resources > School>School Editor > School Detail Student Information > General > Enrollments > State Reporting Fields > Serving District and Serving School



Data Element	Description	Type, Format and Length	Campus Database	Campus Application
RCDTS Testing School	Combination of student's testing school and testing district number.	Numeric, 15 digits	Enrollment.testingRCDTS	System Administration > Resources > District Information > District Info System Administration > Resources > School > School Editor > School Editor > School Editor > School Editor > Student Information > General > Enrollments > State Reporting Fields > Testing District and Testing School



Data Element	Description	Type, Format and Length	Campus Database	Campus Application
ESOL Participation Code	Reports the student's ESOL Participation Code as entered on their EL Services tab. Reports the assigned code when the student has an active EL service (no end date) within the date range entered on the extract editor. Otherwise, reports 00. If there are multiple active EL services, the service with the most recent start date reports.	Numeric, 2 digits	LepServiceType.code	Student Information > Program > Participation > English Learners (EL) > EL Services Program Admin > English Learners (EL) > EL Setup



Data Element	Description	Type, Format and Length	Campus Database	Campus Application
Enrolled in Home School On or Before May 1	Identifies a student enrolled continuously in their home school on or before May 1 of the previous school year. When the School Enrolled May 1 checkbox is marked, reports a value of 01; if not marked, reports a value of 02.	Numeric, 2 digits	Enrollment. schoolEnrolled	Student Information > General > Enrollments > State Reporting Fields > School Enrolled May 1
Enrollment in Home District On or Before May 1	Identifies a student enrolled continuously in their home district on or before May 1 of the previous school year. When the School Enrolled May 1 checkbox is marked, reports a value of 01; if not marked, reports a value of 02.	Numeric, 2 digits	Enrollment. districtEnrolled	Student Information > General > Enrollments > State Reporting Fields > District Enrolled May 1
First Year In US	If the student has the Date First Entered US School field populated on	Numeric, 2 digits	Calculated value	Census > People > Demographics > Date Entered US



Data	their Description Demographics	Туре,	Campus Database	School Campus
Element	tab, the	Format and		Application
	following	Length		
	calculation is			
	used:			
	• If the			
	difference			
	of the			
	current			
	date and			
	the date			
	entered			
	on the			
	extract			
	editor is			
	365 days			
	or less, a			
	value of			
	01			
	reports.			
	If the			
	difference			
	of the			
	current			
	date and			
	the date			
	entered			
	on the			
	extract			
	editor is			
	366 or			
	more, a			
	value of			
	02			
	reports.			
	• If a			
	student			
	does NOT			
	have a			
	date			
	entered in			
	this field,			
	a value of			
	02			
	reports.			

