

Growth Factor Report (Kentucky)

Last Modified on 10/22/2022 10:21 am CDT

Generating the Growth Factor Report | R1 Ethnic Count Report | R2 Aggregate Attendance Report | R4 Non-Contract Over/Under Attendance Report | RH Home/Hospital Attendance Report

PATH: KY State Reporting > Growth Factor

The Growth Factor Report provides the State of Kentucky with district attendance data for the first two school months of the school year. This data is used by the State of Kentucky to influence funding adjustments for Kentucky schools.

The Growth Factor Report consists of four separate "records", each of which could be considered a separate report in terms of logic, formatting, and purpose. Each Record of the Growth Factor can be run individually, or the Growth Factor can be run as a set.

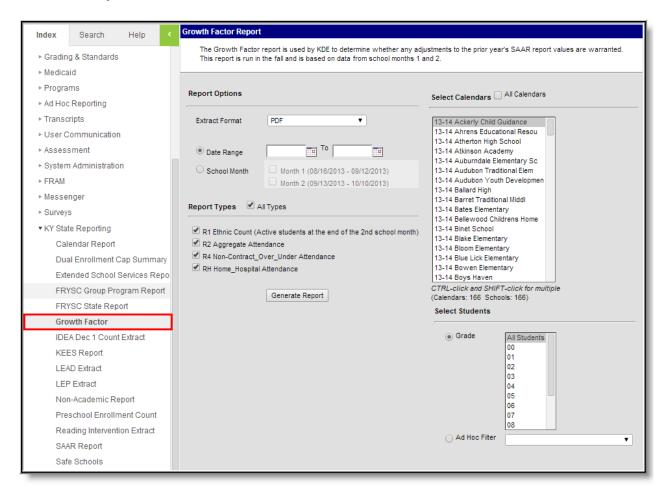


Image 1: Growth Factor Extract Editor

Generating the Growth Factor Report

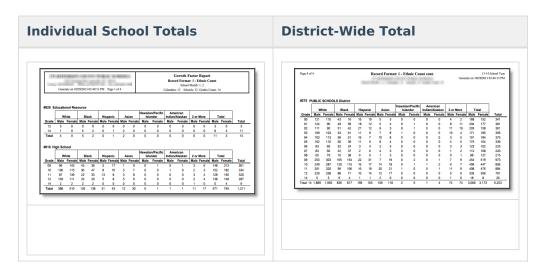
1. Select the **Extract Format**. For reviewing data, select the PDF format. For submission to the state, select the State Format (Fixed Width).



- 2. Select which Calendars will report data.
- 3. Enter a **Date Range** or select a **School Month(s)**. Students actively enrolled during this date range or month are included within the report.
- 4. Select a Report Type(s):
 - R1 Ethnic Count
 - R2 Aggregate Attendance
 - R4 Non-Contract Over Under Attendance
 - RH Home Hospital Attendance
- 5. Click the **Generate Report** button. The report will appear in a separate window in the designated format.

R1 Ethnic Count Report

The R1 Ethnic Count reports a total student count for each race/ethnicity categories for each grade within each selected school. Users are provided both a summary of race/ethnicity for school selected on the report editor as well as district-wide totals (see the images below for an example of each).



Business Logic

• The report calculates the number of students by race and gender who are enrolled on the last day of the date range specified on the extract editor up to and including the last day of Month 2 or the last instructional day of Month 2 if no date range is specified.

Selection Criteria

- Only students who are actively enrolled for at least a portion of the first two school months or the date range specified on the extract editor, up to and including only the first two school months are included in the reported.
- Students marked Perkins Only are excluded from the report.
- Students marked State Exclude on their enrollment record are excluded from the report.
- Calendars and grade levels marked Exclude are not reported.
- Over age and under age students are included in the report.



• Grade levels 95, 96, 97, 98 and 99 are excluded. These grades are not used in calculations nor will they display within the report.

R1 Ethnic Count Data Elements

Element Name	Description	Type, Format and Length	Campus Database	Campus Interface
FILLER	N/A	N/A	N/A	N/A
Grade	The grade reporting race/ethnicity data.	Alpha, 2 characters	GradeLevel.stateGrade	N/A
Male-White	The total amount of white male students within the reporting grade level.	Numeric, 3 digits	Identity.raceEthnicity	Census > People > Race/Ethnicity > State Ethnicity = 6
Female-White	The total amount of white female students within the reporting grade level.	Numeric, 3 digits	Identity.raceEthnicity	Census > People > Race/Ethnicity > State Ethnicity = 6
Male-Black	The total amount of black male students within the reporting grade level.	Numeric, 3 digits	Identity.raceEthnicity	Census > People > Race/Ethnicity > State Ethnicity = 4
Female-Black	The total amount of black female students within the reporting grade level.	Numeric, 3 digits	Identity.raceEthnicity	Census > People > Race/Ethnicity > State Ethnicity = 4
Male-Hispanic	The total amount of Hispanic male students within the reporting grade level.	Numeric, 3 digits	Identity.raceEthnicity	Census > People > Race/Ethnicity > State Ethnicity = 1
Female- Hispanic	The total amount of Hispanic female students within the reporting grade level.	Numeric, 3 digits	Identity.raceEthnicity	Census > People > Race/Ethnicity > State Ethnicity = 1



Element Name	Description	Type, Format and Length	Campus Database	Campus Interface
Male-Asian	The total amount of Asian male students within the reporting grade level.	Numeric, 3 digits	Identity.raceEthnicity	Census > People > Race/Ethnicity > State Ethnicity = 3
Female-Asian	The total amount of Asian female students within the reporting grade level.	Numeric, 3 digits	Identity.raceEthnicity	Census > People > Race/Ethnicity > State Ethnicity = 3
Male- Hawaiian/Pacific Islander	The total amount of Hawaiian/pacific islander male students within the reporting grade level.	Numeric, 3 digits	Identity.raceEthnicity	Census > People > Race/Ethnicity > State Ethnicity = 5
Female- Hawaiian/Pacific Islander	The total amount of Hawaiian/pacific islander female students within the reporting grade level.	Numeric, 3 digits	Identity.raceEthnicity	Census > People > Race/Ethnicity > State Ethnicity = 5
Male-American Indian/Alaskan	The total amount of Indian/Alaskan male students within the reporting grade level.	Numeric, 3 digits	Identity.raceEthnicity	Census > People > Race/Ethnicity > State Ethnicity = 2
Female- American Indian/Alaskan	The total amount of Indian/Alaskan female students within the reporting grade level.	Numeric, 3 digits	Identity.raceEthnicity	Census > People > Race/Ethnicity > State Ethnicity = 2
Male-Two or more	The total amount of male students within the reporting grade level who are two or more race ethnicities.	Numeric, 3 digits	Identity.raceEthnicity	Census > People > Race/Ethnicity > State Ethnicity = 7



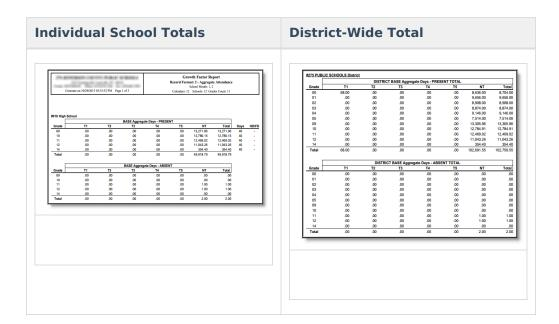
Element Name	Description	Type, Format and Length	Campus Database	Campus Interface
Female-Two or more	The total amount of female students within the reporting grade level who are two or more race ethnicities.	Numeric, 3 digits	Identity.raceEthnicity	Census > People > Race/Ethnicity > State Ethnicity = 7
Male-Total	Total number of male students reported for each grade level.	Numeric, 4 digits	Calculated	Calculated
Female-Total	Total number of female students reported for each grade level.	Numeric, 4 digits	Calculated	Calculated
Total	Total number of students reported for each grade level.	Numeric, 4 digits	Calculated	Calculated

R2 Aggregate Attendance Report

R2 Aggregate Attendance Report represents the primary funding record within the Growth Factor. This record produces values, in days, for present and absent attendance within the district. This record also includes an adjustment record used by the State of Kentucky to adjust attendance values that fall within certain categories.

Individual School Totals Dis	trict-Wide Total
------------------------------	------------------





Business Logic

- Funding calculations follow Kentucky Attendance guidelines.
- Dual enrollment student attendance is capped so that students cannot receive a value greater than present + absent = 1.0 per day.

Selection Criteria

- This report projects future present days attendance. If this report is run halfway through the reporting period and the student is enrolled for the whole year, the report will provide present days for the entire year and future days are counted as present days.
- Students marked Perkins Only are excluded from the report.
- Students marked State Exclude on their enrollment record are excluded from the report.
- Calendars and grade levels marked Exclude are not reported.
- Over age and under age students are included in the report.
- Grade levels 95, 96, 97, 98 and 99 are excluded. These grades are not used in calculations nor will they display within the report.
- Dual enrolled students attendance is capped, students cannot receive a value greater than present + absent = 1.0 per day.
- Only days marked as both Instructional and Attendance are considered in the attendance calculations.

R2 Aggregate Attendance Data Elements

Base Aggregate Days - Present



Element Name	Description	Type, Format and Length	Campus Interface
Grade	The grade reporting attendance data.	Alphanumeric, 2 characters	N/A
Aggregate Days Attendance - T1	The aggregate number of days present for students with a transportation code of T1: Twice Daily > Mile. Sum of the WDHDpresent field for all reported days marked for both Attendance and Instruction.	Numeric, 9 digits XXXXXXXXX	Student Information > General > Transportation > Transportation Code Student Information > General > Attendance Calculated • WDHDpresent • instructionalDay = Y • attendanceDay = Y
Aggregate Days Attendance - T2	The aggregate number of days present for students with a transportation code of T2: Twice Daily < Mile. Sum of the WDHDpresent field for all reported days marked for both Attendance and Instruction.	Numeric, 9 digits XXXXXXXX	Student Information > General > Transportation > Transportation Code Student Information > General > Attendance Calculated • WDHDpresent • instructionalDay = Y • attendanceDay = Y
Aggregate Days Attendance - T3	The aggregate number of days present for students with a transportation code of T3: Once Daily > Mile. Sum of the WDHDpresent field for all reported days marked for both Attendance and Instruction.	Numeric, 9 digits XXXXXXXX	Student Information > General > Transportation > Transportation Code Student Information > General > Attendance Calculated • WDHDpresent • instructionalDay = Y • attendanceDay = Y



Aggregate Days Attendance - T4	The aggregate number of days present for students with a transportation code of T4: Once Daily < Mile. Sum of the WDHDpresent field for all reported days marked for both Attendance and Instruction.	Numeric, 9 digits XXXXXXXX	Student Information > General > Transportation > Transportation Code Student Information > General > Attendance Calculated • WDHDpresent • instructionalDay = Y • attendanceDay = Y
Aggregate Days Attendance - T5	The aggregate number of days present for students with a transportation code of T5: Special Transported. Sum of the WDHDabsent field for all reported days marked for both Attendance and Instruction.	Numeric, 9 digits XXXXXXXXX	Student Information > General > Transportation > Transportation Code Student Information > General > Attendance Calculated • WDHDpresent • instructionalDay = Y • attendanceDay = Y
Aggregate Days Attendance - NT	The aggregate number of days present for students with a transportation code of NT: Not Transported. Sum of the WDHDpresent field for all reported days marked for both Attendance and Instruction.	Numeric, 9 digits XXXXXXXX	Student Information > General > Transportation > Transportation Code Student Information > General > Attendance Calculated • WDHDpresent • instructionalDay = Y • attendanceDay = Y



Total	Total number of aggregate days present for all transportation types. Total number of days marked "Instructional" and "Attendance" in the Calendar > Days editor. If multiple calendars for a single school are selected, count overlapping attendance days as 1 and do not exceed the largest number of attendance days in any single calendar selected.	Numeric, 9 digits XXXXXXXXX	Student Information > General > Transportation > Transportation Code Student Information > General > Attendance
Days	Total number of instructional days in the reporting school months.	Numeric, 3 digits	System Administration > Calendar > Calendar > Days > Instructional
HD/FD	Total number of whole days and half days in the reporting school months.	Numeric, 2 digits	N/A
	Base Aggregate Days -	Absent	
Element Name	Description	Type, Format and Length	Campus Interface
Grade	The grade reporting attendance data.	Alphanumeric, 2 characters	N/A
T1	The aggregate number of days absent for students with a transportation code of T1: Twice Daily > Mile. Sum of the WDHDabsent field for all reported days marked for both Attendance and Instruction.	Numeric, 9 digits XXXXXXXXX	Student Information > General > Transportation > Transportation Code Student Information > General > Attendance Calculated • WDHDabsent • instructionalDay = Y • attendanceDay = Y



T2	The aggregate number of days absent for students with a transportation code of T2: Twice Daily < Mile. Sum of the WDHDabsent field for all reported days marked for both Attendance and Instruction.	Numeric, 9 digits XXXXXXXX	Student Information > General > Transportation > Transportation Code Student Information > General > Attendance Calculated • WDHDabsent • instructionalDay = Y • attendanceDay = Y
T3	The aggregate number of days absent for students with a transportation code of T3: Once Daily > Mile. Sum of the WDHDabsent field for all reported days marked for both Attendance and Instruction.	Numeric, 9 digits XXXXXXXXX	Student Information > General > Transportation > Transportation Code Student Information > General > Attendance Calculated • WDHDabsent • instructionalDay = Y • attendanceDay = Y
T4	The aggregate number of days absent for students with a transportation code of T4: Once Daily < Mile. Sum of the WDHDabsent field for all reported days marked for both Attendance and Instruction.	Numeric, 9 digits XXXXXXXX	Student Information > General > Transportation > Transportation Code Student Information > General > Attendance Calculated • WDHDabsent • instructionalDay = Y • attendanceDay = Y



T5	The aggregate number of days absent for students with a transportation code of T5: Special Transported. Sum of the WDHDabsent field for all reported days marked for both Attendance and Instruction.	Numeric, 9 digits XXXXXXXX	Student Information > General > Transportation > Transportation Code Student Information > General > Attendance Calculated • WDHDabsent • instructionalDay = Y • attendanceDay = Y
NT	The aggregate number of days absent for students with a transportation code of NT: Not Transported. Sum of the WDHDabsent field for all reported days marked for both Attendance and Instruction.	Numeric, 9 digits XXXXXXXX	Student Information > General > Transportation > Transportation Code Student Information > General > Attendance Calculated • WDHDabsent • instructionalDay = Y • attendanceDay = Y
Total	Total number of aggregate days absent for all transportation types.	Numeric, 9 digits XXXXXXXX	Student Information > General > Transportation > Transportation Code Student Information > General > Attendance
	District Base Aggregate Days	Present Total	
Element Name	Description	Type, Format and Length	Campus Interface
Grade	The grade reporting attendance data.	Alphanumeric, 2 characters	N/A



T1	The total number of present days for students with a transportation code of T1: Twice Daily > Mile. Sum of the WDHDpresent field for all reported days marked for both Attendance and Instruction.	Numeric, 9 digits XXXXXXXX	Student Information > General > Transportation > Transportation Code Student Information > General > Attendance
T2	The total number of present days for students with a transportation code of T2: Twice Daily < Mile. Sum of the WDHDpresent field for all reported days marked for both Attendance and Instruction.	Numeric, 9 digits XXXXXXXX	Student Information > General > Transportation > Transportation Code Student Information > General > Attendance
ТЗ	The total number of present days for students with a transportation code of T3: Once Daily > Mile. Sum of the WDHDpresent field for all reported days marked for both Attendance and Instruction.	Numeric, 9 digits XXXXXXXXX	Student Information > General > Transportation > Transportation Code Student Information > General > Attendance
T4	The total number of present days for students with a transportation code of T4: Once Daily < Mile. Sum of the WDHDpresent field for all reported days marked for both Attendance and Instruction.	Numeric, 9 digits XXXXXXXXX	Student Information > General > Transportation > Transportation Code Student Information > General > Attendance
T5	The total number of present days for students with a transportation code of T5: Special Transported. Sum of the WDHDpresent field for all reported days marked for both Attendance and Instruction.	Numeric, 9 digits XXXXXXXX	Student Information > General > Transportation > Transportation Code Student Information > General > Attendance
NT	The total number of present days for students with a transportation code of NT: Not Transported. Sum of the WDHDpresent field for all reported days marked for both Attendance and Instruction.	Numeric, 9 digits XXXXXXXX	Student Information > General > Transportation > Transportation Code Student Information > General > Attendance



Total	The total of present days for students with any transportation code. This is the total number of days marked "Instructional" and "Attendance" in the Calendar > Days editor.	Numeric, 9 digits XXXXXXXX	Student Information > General > Transportation > Transportation Code Student Information > General > Attendance
	District Base Aggregate Days	- Absent Total	
Element Name	Description	Type, Format and Length	Campus Interface
Grade	The grade reporting attendance data.	Alphanumeric, 2 characters	N/A
T1	The total number of absent days for students with a transportation code of T1: Twice Daily > Mile. Sum of the WDHDabsent field for all reported days marked for both Attendance and Instruction.	Numeric, 9 digits XXXXXXXX	Student Information > General > Transportation > Transportation Code Student Information > General > Attendance
Т2	The total number of absent days for students with a transportation code of T2: Twice Daily < Mile. Sum of the WDHDabsent field for all reported days marked for both Attendance and Instruction.	Numeric, 9 digits XXXXXXXX	Student Information > General > Transportation > Transportation Code Student Information > General > Attendance
ТЗ	The total number of absent days for students with a transportation code of T3: Once Daily > Mile. Sum of the WDHDabsent field for all reported days marked for both Attendance and Instruction.	Numeric, 9 digits XXXXXXXXX	Student Information > General > Transportation > Transportation Code Student Information > General > Attendance
T4	The total number of absent days for students with a transportation code of T4: Once Daily < Mile. Sum of the WDHDabsent field for all reported days marked for both Attendance and Instruction.	Numeric, 9 digits XXXXXXXXX	Student Information > General > Transportation > Transportation Code Student Information > General > Attendance

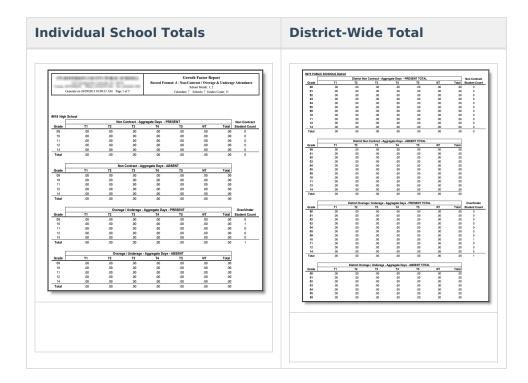


Т5	The total number of absent days for students with a transportation code of T5: Special Transported. Sum of the WDHDabsent field for all reported days marked for both Attendance and Instruction.	Numeric, 9 digits XXXXXXXXX	Student Information > General > Transportation > Transportation Code Student Information > General > Attendance
NT	The total number of absent days for students with a transportation code of NT: Not Transported. Sum of the WDHDabsent field for all reported days marked for both Attendance and Instruction.	Numeric, 9 digits XXXXXXXXX	Student Information > General > Transportation > Transportation Code Student Information > General > Attendance
Total	The total of absent days for students with any transportation code.	Numeric, 9 digits XXXXXXXX	Student Information > General > Transportation > Transportation Code Student Information > General > Attendance

R4 Non-Contract Over/Under Attendance Report

Reports attendance for students who attend Kentucky schools but who are not considered Kentucky Residents for funding purposes (NCO: Non-Contract Out of State) or students who are residents of the State of Kentucky who are not residents of the district (NC: Non-Contract). The R4 reports attendance for students who are considered over age or under age for their grade.





Business Logic

- A student is considered Non-contract or NCO if they are assigned an active NC or NCO attendance group during the reporting period.
- A student is considered Over Age for all attendance that takes place on or after their 21st birthday.
- Students are considered Under Age if they meet one of the following criteria:
 - A Grade 00 student is considered Under Age for the entire year if their 5th birthday occurs on or after August 1st of the reporting year.
 - A Grade 01 student is considered Under Age for the entire year if their 6th birthday occurs on or after August 1st of the reporting year.
 - Under Age attendance is not reported if the Age Waiver checkbox is marked on the student's enrollment record.
- Values from the R4 report are not fed into the R2 Adjustment categories. Values in the R4 report are included in R2 Base Aggregate Attendance values. These records are reconciled by the State.

Selection Criteria

- Students with an active Non Contract or NCO attendance group appear in the Non Contract portion of the report.
 - The Non Contract portion of the report excludes Over Age/Under Age attendance.
- Attendance for Over Age/Under Age students appears in the Over/Under portion of the report.
- Students with enrollments marked Perkins Only or State Exclude are not included in the report.
- Grade levels 95, 96, 97, 98 and 99 are excluded. These grades are not used in calculations nor will they display within the report.
- Only days marked as both Instructional and Attendance are considered in the attendance calculations.



R4 Non-Contract Over/Under Attendance Data Elements

	Non Contract - Aggregate Days - Present			
Element Name	Description	Type, Format and Length	Campus Interface	
Grade	The grade reporting attendance data.	Alphanumeric, 2 characters	N/A	
T1	The aggregate number of non contract days present for students with a transportation code of T1: Twice Daily > Mile. (Enrolled Minutes - absent minutes) / Total School Day Minutes for all reported days marked for both Attendance and Instruction	Numeric, 9 digits xxxxxxxxx	Student Information > General > Transportation > Transportation Code Student Information > General > Attendance	
T2	The aggregate number of non contract days present for for students with a transportation code of T2: Twice Daily < Mile. (Enrolled Minutes - absent minutes) / Total School Day Minutes for all reported days marked for both Attendance and Instruction	Numeric, 9 digits XXXXXXXXX	Student Information > General > Transportation > Transportation Code Student Information > General > Attendance	
Т3	The aggregate number of non contract days present for students with a transportation code of T3: Once Daily > Mile. (Enrolled Minutes - absent minutes) / Total School Day Minutes for all reported days marked for both Attendance and Instruction	Numeric, 9 digits XXXXXXXXX	Student Information > General > Transportation > Transportation Code Student Information > General > Attendance	



T4	The aggregate number of non contract days present for students with a transportation code of T4: Once Daily < Mile. (Enrolled Minutes - absent minutes) / Total School Day Minutes for all reported days marked for both Attendance and Instruction	Numeric, 9 digits XXXXXXXX	Student Information > General > Transportation > Transportation Code Student Information > General > Attendance
T5	The aggregate number of non contract days present for students with a transportation code of T5: Special Transported. (Enrolled Minutes - absent minutes) / Total School Day Minutes for all reported days marked for both Attendance and Instruction	Numeric, 9 digits XXXXXXXXX	Student Information > General > Transportation > Transportation Code Student Information > General > Attendance
NT	The total aggregate number of non contract days present for students with a transportation code of NT: Not Transported (Enrolled Minutes - absent minutes) / Total School Day Minutes for all reported days marked for both Attendance and Instruction	Numeric, 9 digits XXXXXXXXX	Student Information > General > Transportation > Transportation Code Student Information > General > Attendance
Total	The total number of non contract students present for all transportation codes.	Numeric, 9 digits XXXXXXXX	Student Information > General > Transportation > Transportation Code Student Information > General > Attendance
Non Contract Student Count	The total number of students in Attendance Group NCO or NC per grade.	Numeric, 4 digits	N/A
Non Contract - Aggregate Days - Absent			



Element Name	Description	Type, Format and Length	Campus Interface
Grade	The grade reporting attendance data.	Alphanumeric, 2 characters	N/A
T1	The aggregate number of non contract days absent for students with a transportation code of T1: Twice Daily > Mile.	Numeric, 9 digits XXXXXXXXX	Student Information > General > Transportation > Transportation Code Student Information > General > Attendance
T2	The aggregate number of non contract days absent for students with a transportation code of T2: Twice Daily < Mile.	Numeric, 9 digits XXXXXXXX	Student Information > General > Transportation > Transportation Code Student Information > General > Attendance
Т3	The aggregate number of non contract days absent for students with a transportation code of T3: Once Daily > Mile.	Numeric, 9 digits XXXXXXXXX	Student Information > General > Transportation > Transportation Code Student Information > General > Attendance



Т4	The aggregate number of non contract days absent for students with a transportation code of T4: Once Daily < Mile.	Numeric, 9 digits XXXXXXXXX	Student Information > General > Transportation > Transportation Code Student Information > General > Attendance
T5	The aggregate number of non contract days absent for students with a transportation code of T5: Special Transported.	Numeric, 9 digits XXXXXXXXX	Student Information > General > Transportation > Transportation Code Student Information > General > Attendance
NT	The aggregate number of non contract days absent for students with a transportation code of NT: Not Transported.	Numeric, 9 digits XXXXXXXXX	Student Information > General > Transportation > Transportation Code Student Information > General > Attendance
Total	The total number of non contract students absent for all transportation codes.	Numeric, 9 digits XXXXXXXXX	Student Information > General > Transportation > Transportation Code Student Information > General > Attendance
	Overage/Underage - Aggregate Da	ys - Present	
Element Name	Description	Type, Format and Length	Campus Interface



Grade	The grade reporting attendance data.	Alphanumeric, 2 characters	N/A
T1	The aggregate number of overage/underage days present for students with a transportation code of T1: Twice Daily > Mile. (Enrolled Minutes - absent minutes) / Total School Day Minutes for all reported days marked for both Attendance and Instruction.	Numeric, 9 digits XXXXXXXXX	Student Information > General > Transportation > Transportation Code Student Information > General > Attendance
T2	The aggregate number of overage/underage days present for students with a transportation code of T2: Twice Daily < Mile. (Enrolled Minutes - absent minutes) / Total School Day Minutes for all reported days marked for both Attendance and Instruction.	Numeric, 9 digits XXXXXXXXX	Student Information > General > Transportation > Transportation Code Student Information > General > Attendance
ТЗ	The aggregate number of overage/underage days present for students with a transportation code of T3: Once Daily > Mile. (Enrolled Minutes - absent minutes) / Total School Day Minutes for all reported days marked for both Attendance and Instruction.	Numeric, 9 digits XXXXXXXXX	Student Information > General > Transportation > Transportation Code Student Information > General > Attendance
T4	The aggregate number of overage/underage days present for students with a transportation code of T4: Once Daily < Mile. (Enrolled Minutes - absent minutes) / Total School Day Minutes for all reported days marked for both Attendance and Instruction.	Numeric, 9 digits XXXXXXXXX	Student Information > General > Transportation > Transportation Code Student Information > General > Attendance



T5	The aggregate number of overage/underage days present for students with a transportation code of T5: Special Transported. (Enrolled Minutes - absent minutes) / Total School Day Minutes for all reported days marked for both Attendance and Instruction.	Numeric, 9 digits XXXXXXXXX	Student Information > General > Transportation > Transportation Code Student Information > General > Attendance
NT	The aggregate number of overage/underage days present for students with a transportation code of NT: Not Transported. (Enrolled Minutes - absent minutes) / Total School Day Minutes for all reported days marked for both Attendance and Instruction.	Numeric, 9 digits XXXXXXXXX	Student Information > General > Transportation > Transportation Code Student Information > General > Attendance
Total	The total number of Overage/Underage days present per grade for all transportation codes.	Numeric, 9 digits XXXXXXXXX	Student Information > General > Transportation > Transportation Code Student Information > General > Attendance
Over/Under Student Count	The total number of students in Attendance Group Overage or Underage per grade.	Numeric, 4 digits	N/A
	Overage/Underage - Aggregate Da	ays - Absent	
Element Name	Description	Type, Format and Length	Campus Interface
Grade	The grade reporting attendance data.	Alphanumeric, 2 characters	N/A



T1	The aggregate number of overage/underage days absent for students with a transportation code of T1: Twice Daily > Mile.	Numeric, 9 digits XXXXXXXX	Student Information > General > Transportation > Transportation Code Student Information > General > Attendance
T2	The aggregate number of overage/underage days absent for students with a transportation code of T2: Twice Daily < Mile.	Numeric, 9 digits XXXXXXXXX	Student Information > General > Transportation > Transportation Code Student Information > General > Attendance
Т3	The aggregate number of overage/underage days absent for students with a transportation code of T3: Once Daily > Mile.	Numeric, 9 digits XXXXXXXXX	Student Information > General > Transportation > Transportation Code Student Information > General > Attendance
Т4	The aggregate number of overage/underage days absent for students with a transportation code of T4: Once Daily < Mile.	Numeric, 9 digits XXXXXXXX	Student Information > General > Transportation > Transportation Code Student Information > General > Attendance



Т5	The aggregate number of overage/underage days absent for students with a transportation code of T5: Special Transported.	Numeric, 9 digits XXXXXXXXX	Student Information > General > Transportation > Transportation Code Student Information > General > Attendance
NT	The aggregate number of overage/underage days absent for students with a transportation code of NT: Not Transported.	Numeric, 9 digits XXXXXXXXX	Student Information > General > Transportation > Transportation Code Student Information > General > Attendance
Total	The total number of Overage/Underage student absences per grade for all transportation codes.	Numeric, 9 digits XXXXXXXXX	Student Information > General > Transportation > Transportation Code Student Information > General > Attendance
	District Non Contract - Aggregate Days	s - Present Tota	I
Element Name	Description	Type, Format and Length	Campus Interface
Grade	The grade reporting attendance data.	Alphanumeric, 2 characters	N/A



T1	The total number of aggregate non contract days present for students with a transportation code of T1: Twice Daily > Mile. (Enrolled Minutes - absent minutes) / Total School Day Minutes for all reported days marked for both Attendance and Instruction.	Numeric, 9 digits XXXXXXXXX	Student Information > General > Transportation > Transportation Code Student Information > General > Attendance
T2	The total number of aggregate non contract days present for students with a transportation code of T2: Twice Daily < Mile. (Enrolled Minutes - absent minutes) / Total School Day Minutes for all reported days marked for both Attendance and Instruction.	Numeric, 9 digits XXXXXXXXX	Student Information > General > Transportation > Transportation Code Student Information > General > Attendance
T3	The total number of aggregate non contract days present for students with a transportation code of T3: Once Daily > Mile. (Enrolled Minutes - absent minutes) / Total School Day Minutes for all reported days marked for both Attendance and Instruction.	Numeric, 9 digits XXXXXXXXX	Student Information > General > Transportation > Transportation Code Student Information > General > Attendance
Т4	The total number of aggregate non contract days present for students with a transportation code of T4: Once Daily < Mile. (Enrolled Minutes - absent minutes) / Total School Day Minutes for all reported days marked for both Attendance and Instruction.	Numeric, 9 digits XXXXXXXXX	Student Information > General > Transportation > Transportation Code Student Information > General > Attendance



T 5	The total number of aggregate non contract days present for students with a transportation code of T5: Special Transported. (Enrolled Minutes - absent minutes) / Total School Day Minutes for all reported days marked for both Attendance and Instruction.	Numeric, 9 digits XXXXXXXXX	Student Information > General > Transportation > Transportation Code Student Information > General > Attendance		
NT	The total number of aggregate non contract days present for students with a transportation code of NT: Not Transported. (Enrolled Minutes - absent minutes) / Total School Day Minutes for all reported days marked for both Attendance and Instruction.	Numeric, 9 digits XXXXXXXXX	Student Information > General > Transportation > Transportation Code Student Information > General > Attendance		
Total	The total number of non contract days present for all terms per grade for all transportation codes.	Numeric, 9 digits XXXXXXXXX	Student Information > General > Transportation > Transportation Code Student Information > General > Attendance		
Non Contract Student Count	The total number of students in Attendance Group NCO or NC per grade.	Numeric, 4 digits	N/A		
	District Non Contract - Aggregate Days - Absent Total				
Element Name	Description	Type, Format and Length	Campus Interface		
Grade	The grade reporting attendance data.	Alphanumeric, 2 characters	N/A		



T1	The total number of aggregate non contract days absent for students with a transportation code of T1: Twice Daily > Mile.	Numeric, 9 digits XXXXXXXX	Student Information > General > Transportation > Transportation Code Student Information > General > Attendance
T2	The total number of aggregate non contract days absent for students with a transportation code of T2: Twice Daily < Mile.	Numeric, 9 digits XXXXXXXXX	Student Information > General > Transportation > Transportation Code Student Information > General > Attendance
T3	The total number of aggregate non contract days absent for students with a transportation code of T3: Once Daily > Mile.	Numeric, 9 digits XXXXXXXXX	Student Information > General > Transportation > Transportation Code Student Information > General > Attendance
Т4	The total number of aggregate non contract days absent for students with a transportation code of T4: Once Daily < Mile.	Numeric, 9 digits XXXXXXXX	Student Information > General > Transportation > Transportation Code Student Information > General > Attendance



T5	The total number of aggregate non contract days absent for students with a transportation code of T5: Special Transported.	Numeric, 9 digits XXXXXXXX	Student Information > General > Transportation > Transportation Code Student Information > General > Attendance		
NT	The total number of aggregate non contract days absent for students with a transportation code of NT: Not Transported.	Numeric, 9 digits XXXXXXXX	Student Information > General > Transportation > Transportation Code Student Information > General > Attendance		
Total	The total number non contract days absent for all terms per grade for all transportation codes.	Numeric, 9 digits XXXXXXXXX	Student Information > General > Transportation > Transportation Code Student Information > General > Attendance		
	District Overage/Underage - Aggregate Days - Present Total				
Element Name	Description	Type, Format and Length	Campus Interface		
Grade	The grade reporting attendance data.	Alphanumeric, 2 characters	N/A		



T1	The total number of overage/underage days present for students with a transportation code of T1: Twice Daily > Mile.	Numeric, 9 digits XXXXXXXXX	Student Information > General > Transportation > Transportation Code Student Information > General > Attendance
T2	The total number of overage/underage days present for students with a transportation code of T2: Twice Daily < Mile.	Numeric, 9 digits XXXXXXXXX	Student Information > General > Transportation > Transportation Code Student Information > General > Attendance
T3	The total number of overage/underage days present for students with a transportation code of T3: Once Daily > Mile.	Numeric, 9 digits XXXXXXXXX	Student Information > General > Transportation > Transportation Code Student Information > General > Attendance
Т4	The total number of overage/underage days present for students with a transportation code of T4: Once Daily < Mile.	Numeric, 9 digits XXXXXXXX	Student Information > General > Transportation > Transportation Code Student Information > General > Attendance



T5	The total number of overage/underage days present for students with a transportation code of T5: Special Transported.	Numeric, 9 digits XXXXXXXX	Student Information > General > Transportation > Transportation Code Student Information > General > Attendance
NT	The total number of overage/underage days present for students with a transportation code of NT: Not Transported.	Numeric, 9 digits XXXXXXXXX	Student Information > General > Transportation > Transportation Code Student Information > General > Attendance
Total	The total number of Overage/Underage days present per grade for all transportation codes.	Numeric, 9 digits XXXXXXXXX	Student Information > General > Transportation > Transportation Code Student Information > General > Attendance
Over/Under Student Count	The total number of students in Attendance Group Overage or Underage per grade.	N/A	N/A
	District Overage/Underage - Aggregate D	ays - Absent To	otal
Element Name	Description	Type, Format and Length	Campus Interface
Grade	The grade reporting attendance data.	Alphanumeric, 2 characters	N/A



T1	The total number of overage/underage days absent for students with a transportation code of T1: Twice Daily > Mile.	Numeric, 9 digits XXXXXXXX	Student Information > General > Transportation > Transportation Code Student Information > General > Attendance
T2	The total number of overage/underage days absent for students with a transportation code of T2: Twice Daily < Mile.	Numeric, 9 digits XXXXXXXXX	Student Information > General > Transportation > Transportation Code Student Information > General > Attendance
T3	The total number of overage/underage days absent for students with a transportation code of T3: Once Daily > Mile.	Numeric, 9 digits XXXXXXXXX	Student Information > General > Transportation > Transportation Code Student Information > General > Attendance
Т4	The total number of overage/underage days absent for students with a transportation code of T4: Once Daily < Mile.	Numeric, 9 digits XXXXXXXX	Student Information > General > Transportation > Transportation Code Student Information > General > Attendance



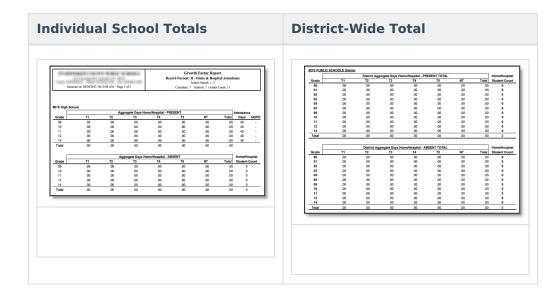
T5	The total number of overage/underage days absent for students with a transportation code of T5: Special Transported.	Numeric, 9 digits XXXXXXXXX	Student Information > General > Transportation > Transportation Code Student Information > General > Attendance
NT	The total number of overage/underage days absent for students with a transportation code of NT: Not Transported.	Numeric, 9 digits XXXXXXXX	Student Information > General > Transportation > Transportation Code Student Information > General > Attendance
Total	The total number of Overage/Underage absent days per grade for all transportation codes.	Numeric, 9 digits XXXXXXXXX	Student Information > General > Transportation > Transportation Code Student Information > General > Attendance

RH Home/Hospital Attendance Report

The RH Home/Hospital Attendance Report pulls attendance data for students who are part of a HH (Home Hospital) attendance group.

Typically, schools will mark students with an "HH" attendance code for each day they are enrolled as Home Hospital; this code is mapped to "Present: Exempt" and does not subtract from attendance.





Business Logic

- This report does not require the HH: Home Hospital attendance code be marked. As long as any absences (days where the student's Home Hospital participation is not met) are marked as absent unexcused or excused, the report will pull all present and absent days which fall under the Home Hospital attendance group.
- The RH report does not feed into the R2 Adjustment and is used separately by the state funding system.

Selection Criteria

- The RH report project future present days attendance. If the RH report is run halfway through the reporting period and the student is enrolled all year, the present day will reflect the entire reporting period and future days will be counted as present days.
- This report includes attendance that takes place within the dates of an Home Hospital attendance group.
- Students with enrollments marked Perkins Only or State Exclude are not included in the report.
- Grade levels 95, 96, 97, 98 and 99 are excluded. These grades are not used in calculations nor will they display within the report.
- Calendars marked Exclude are not included in the report.
- Grades marked Exclude are not included.
- Over age and under age students are not included in the report.

RH Home/Hospital Attendance Data Element

Aggregate Days Home/Hospital - Present			
Element Name	Description	Type, Format and Length	Campus Interface
Grade	The grade reporting attendance data.	Alphanumeric, 2 characters	



T1	The aggregate number of home/hospital present days for students with a transportation code of T1: Twice Daily > Mile.	Numeric, 9 digits XXXXXXXXX	Student Information > General > Transportation > Transportation Code Student Information > General > Attendance
T2	The aggregate number of home/hospital present days for students with a transportation code of T2: Twice Daily < Mile.	Numeric, 9 digits XXXXXXXXX	Student Information > General > Transportation > Transportation Code Student Information > General > Attendance
Т3	The aggregate number of home/hospital present days for students with a transportation code of T3: Once Daily > Mile.	Numeric, 9 digits XXXXXXXXX	Student Information > General > Transportation > Transportation Code Student Information > General > Attendance
Т4	The aggregate number of home/hospital present days for students with a transportation code of T4: Once Daily < Mile.	Numeric, 9 digits XXXXXXXXX	Student Information > General > Transportation > Transportation Code Student Information > General > Attendance



T5	The aggregate number of home/hospital present days for students with a transportation code of T5: Special Transported.	Numeric, 9 digits XXXXXXXXX	Student Information > General > Transportation > Transportation Code Student Information > General > Attendance
NT	The aggregate number of home/hospital present days for students with a transportation code of NT: Not Transported.	Numeric, 9 digits XXXXXXXXX	Student Information > General > Transportation > Transportation Code Student Information > General > Attendance
Total	The total number of home/hospital present days for all terms per grade and transportation codes.	Numeric, 9 digits XXXXXXXXX	Student Information > General > Transportation > Transportation Code Student Information > General > Attendance
Days	Total number of instructional days in the reporting school months.	Numeric, 2 digits	System Administration > Calendar > Calendar > Days > Instructional
HD/FD	Total number of whole days and half days in the reporting school months.	Alphanumeric, 2 characters	N/A
Home/Hospital Student Count	The total number of students in Attendance Group Home or Hospital per grade.	Numeric, 3 digits	N/A
	Aggregate Days Home/Hospital	- Absent	
Element Name	Description	Type, Format and Length	Campus Interface



Grade	The grade reporting attendance data.	Alphanumeric, 2 characters	
T1	The aggregate number of home/hospital days absent for students with a transportation code of T1: Twice Daily > Mile.	Numeric, 9 digits XXXXXXXXX	Student Information > General > Transportation > Transportation Code Student Information > General > Attendance
T2	The aggregate number of home/hospital days absent for students with a transportation code of T2: Twice Daily < Mile.	Numeric, 9 digits XXXXXXXX	Student Information > General > Transportation > Transportation Code Student Information > General > Attendance
ТЗ	The aggregate number of home/hospital days absent for students with a transportation code of T3: Once Daily > Mile.	Numeric, 9 digits XXXXXXXXX	Student Information > General > Transportation > Transportation Code Student Information > General > Attendance
T4	The aggregate number of home/hospital days absent for students with a transportation code of T4: Once Daily < Mile.	Numeric, 9 digits XXXXXXXXX	Student Information > General > Transportation > Transportation Code Student Information > General > Attendance



T5	The aggregate number of home/hospital days absent for students with a transportation code of T5: Special Transported.	Numeric, 9 digits XXXXXXXX	Student Information > General > Transportation > Transportation Code Student Information > General > Attendance
NT	The aggregate number of home/hospital days absent for students with a transportation code of NT: Not Transported.	Numeric, 9 digits XXXXXXXXX	Student Information > General > Transportation > Transportation Code Student Information > General > Attendance
Total	The total number of home/hospital days absent for all terms per grade and transportation codes.	Numeric, 9 digits XXXXXXXXX	Student Information > General > Transportation > Transportation Code Student Information > General > Attendance
	District Aggregate Days Home/Hospita	I - Present Tota	I
Element Name	Description	Type, Format and Length	Campus Interface
Grade	The grade reporting attendance data.	Alphanumeric, 2 characters	



T1	The total number of home/hospital days present for students with a transportation code of T1: Twice Daily > Mile.	Numeric, 9 digits XXXXXXXX	Student Information > General > Transportation > Transportation Code Student Information > General > Attendance
T2	The total number of home/hospital days present for students with a transportation code of T2: Twice Daily < Mile.	Numeric, 9 digits XXXXXXXXX	Student Information > General > Transportation > Transportation Code Student Information > General > Attendance
ТЗ	The total number of home/hospital days present for students with a transportation code of T3: Once Daily > Mile.	Numeric, 9 digits XXXXXXXXX	Student Information > General > Transportation > Transportation Code Student Information > General > Attendance
T4	The total number of home/hospital days present for students with a transportation code of T4: Once Daily < Mile.	Numeric, 9 digits XXXXXXXXX	Student Information > General > Transportation > Transportation Code Student Information > General > Attendance



T5	The total number of home/hospital days present for students with a transportation code of T5: Special Transported.	Numeric, 9 digits XXXXXXXXX	Student Information > General > Transportation > Transportation Code Student Information > General > Attendance
NT	The aggregate number of home/hospital days absent for students with a transportation code of NT: Not Transported.	Numeric, 9 digits XXXXXXXXX	Student Information > General > Transportation > Transportation Code Student Information > General > Attendance
Total	The total number of home/hospital present days for all terms per grade and transportation codes.	Numeric, 9 digits XXXXXXXXX	Student Information > General > Transportation > Transportation Code Student Information > General > Attendance
	District Aggregate Days Home/Hospita	ıl - Absent Tota	
Element Name	Description	Type, Format and Length	Campus Interface
Grade	The grade reporting attendance data.	Alphanumeric, 2 characters	



T1	The total number of home/hospital days absent for students with a transportation code of T1: Twice Daily > Mile.	Numeric, 9 digits XXXXXXXX	Student Information > General > Transportation > Transportation Code Student Information > General > Attendance
T2	The total number of home/hospital days absent for students with a transportation code of T2: Twice Daily < Mile.	Numeric, 9 digits XXXXXXXXX	Student Information > General > Transportation > Transportation Code Student Information > General > Attendance
ТЗ	The total number of home/hospital days absent for students with a transportation code of T3: Once Daily > Mile.	Numeric, 9 digits XXXXXXXXX	Student Information > General > Transportation > Transportation Code Student Information > General > Attendance
T4	The total number of home/hospital days absent for students with a transportation code of T4: Once Daily < Mile.	Numeric, 9 digits XXXXXXXXX	Student Information > General > Transportation > Transportation Code Student Information > General > Attendance



T5	The total number of home/hospital days absent for students with a transportation code of T5: Special Transported.	Numeric, 9 digits XXXXXXXXX	Student Information > General > Transportation > Transportation Code Student Information > General > Attendance
NT	The aggregate number of home/hospital days absent for students with a transportation code of NT: Not Transported.	Numeric, 9 digits XXXXXXXXX	Student Information > General > Transportation > Transportation Code Student Information > General > Attendance
Total	The total number of home/hospital days absent for all terms per grade and transportation codes.	Numeric, 9 digits XXXXXXXXX	Student Information > General > Transportation > Transportation Code Student Information > General > Attendance