

## P-EBT Extract (Nebraska)

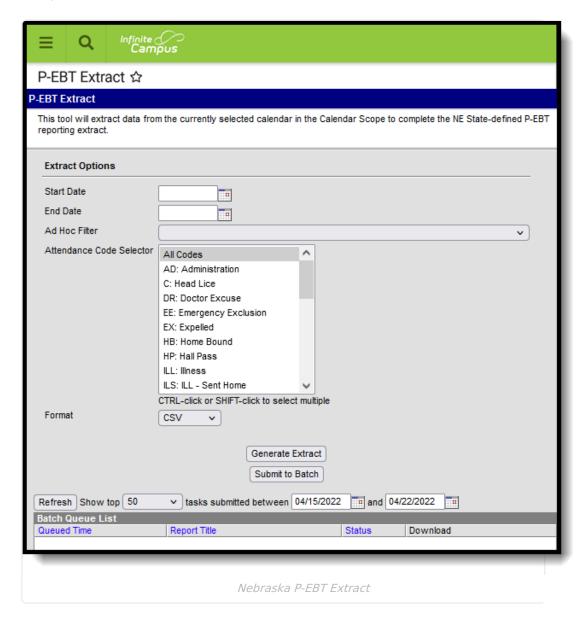
Last Modified on 10/22/2022 10:30 am CDT

Report Logic | Report Editor | Generate the P-EBT Extract | Report Layout

Classic View: NE State Reporting > P-EBT Extract

Search Terms: P-EBT Extract

The P-EBT (Pandemic Electronic Benefits) Extract returns data on students who are eligible for free/reduced-price meals and meet the criteria to receive P-EBT in the calendar selected in the Campus toolbar.



# **Report Logic**

Only those students who qualify for free or reduced-price meals and who attended school due to



the following are included:

- The school was primarily operating in a Remote Only or Hybrid learning mode due to COVID-19.
- The student opted into attending remotely full time.
- The student was forced to attend remotely for a short time due to quarantine.

One record per student who has an enrollment in the selected calendar(s) at any time during the reporting period (entered Start and End Dates on the Report Editor) are included. If a student has more than one enrollment, only one record reports.

Students who are included in the report must meet **both** of the following requirements:

- They qualify for Free/Reduced meals by the submission of an income application or direct certification during the school year; AND
- They experience a COVID-related absence for any period.

COVID- related absences that are greater than five days are included in the aggregate count of absences. Absences that total less than five days are included as long as there are other students who were absent for five or more days. When there are no students who were absent for 5 or more days due to COVID, no data is returned.

Students are not included when:

- The enrollment record is marked as No Show or as State Exclude.
- The grade level of enrollment is marked as State Exclude.
- The calendar of enrollment is marked as State Exclude.

## **Report Editor**

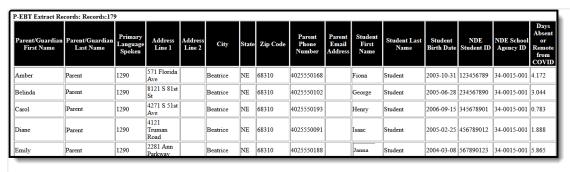
Field	Description
Start Date	Entered date is used to return student data for those students actively enrolled on or after the entered date. Dates are entered <i>mmddyy</i> format or can be entered by selecting the calendar icon and choosing a date.
End Date	Entered date is used to return student data for those students actively enrolled on or before the entered date. Dates are entered <i>mmddyy</i> format or can be entered by selecting the calendar icon and choosing a date.
Ad hoc Filter	Select a saved ad hoc filter to only include those students in the filter in the report, assuming those students meet the reporting logic and business rules of this report.



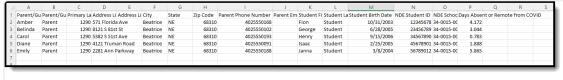
Field	Description
Attendance Code Selector	Selection is used to calculate the total number of instructional days students are absent from school or are doing virtual learning due to COVID. It is assumed that all attendance events assigned the selected code are due to COVID-related absences.
Format	The P-EBT Extract can be generated in either CSV or HTML formats.
Report Generation	The P-EBT Extract can be generated immediately using the <b>Generate Report</b> button. Or, use the <b>Submit to Batch</b> button to select when the report is generated. See the Batch Queue article for more information on this functionality.

### **Generate the P-EBT Extract**

- 1. Enter the appropriate **Start Date** and **End Date** for the extract.
- 2. If desired, select students from an existing Ad hoc Filter.
- Select the appropriate COVID-related Attendance Code from the Attendance Code Selector list.
- 4. Select the **Format** of the report.
- 5. Click the **Generate Extract** button or use the **Submit to Batch** button. The report displays in the desired format.



P-EBT Extract - HTML Format



P-EBT Extract - CSV Format

# **Report Layout**

Data Element	Description	Location
--------------	-------------	----------



Data Element	Description	Location
Parent/Guardian First Name	Reports the first name of the person marked as Primary Guardian.  Parent/Guardian information	Census > People > Relationships > Primary Household Relationships > Guardian
	Parent/Guardian information reports as follows:  • The Primary and current Household is determined first.  • The current address reports from the primary and current household.  • The individual marked as Guardian in that primary and current household who has the lowest personID reports as the Guardian on the report.	Census > People > Demographics > Person Information > First Name Identity.firstName
Parent/Guardian Last Name	Alphanumeric, 30 characters  Reports the last name of the person marked as Primary Guardian.  Parent/Guardian information	Census > People > Relationships > Primary Household Relationships > Guardian
	reports as follows:  • The Primary and current Household is determined first.  • The current address reports from the primary and current household.  • The individual marked as Guardian in that primary and current household who has the lowest personID reports as the Guardian on the report.  Alphanumeric, 30 characters	Census > People > Demographics > Person Information > Last Name Identity.lastName



Data Element	Description	Location
Primary Language Spoken	Reports the assigned Primary Language code.  When the Home Primary Language field is not populated, the default value on the attribute reports.  Alphanumeric, 3 characters	Census > People > Identities > Home Primary Language  Identity.homePrimaryLanguage
Address Line 1	Reports the student's mailing address (street address when entered, or PO Box when marked).  The student's current and primary address reports.  If there is no address available for the student, the school's address reports.  Alphanumeric, 44 characters	Census > Households > Addresses > Address  Address.number Address.POBox Address.street Address.prefix Address.tag Address.direction Address.apt  System Administration > Resources > School > School Detail > Address  School.address
Address Line 2	N/A	N/A
City	Reports the student's city as noted on their primary address. If there is no city available for the student, the school's city reports.  Alphanumeric, 50 characters	Census > Households > Addresses > Address  Address.city  System Administration > Resources > School > School Detail > Address  School.city



Data Element	Description	Location
State	Reports the student's state as noted on their primary address. If there is no state available for the student, the school's state reports.  Alphanumeric, 2 characters	Census > Households > Addresses > Address  Address.state  System Administration > Resources > School > School Detail > Address  School.state
Zip Code	Reports the zip code (either 5 digit code or 9 digit code) of the parent's primary household address. If there is no zip code available for the student, the school's zip code reports.  Numeric, 10 digits (12345 or 12345-6789)	Census > Households > Addresses > Address  Address.zip  System Administration > Resources > School > School Detail > Address  School.zip
Parent Phone Number	Reports the 10-digit primary phone number assigned at the household, including area code (no dashes).  If there is no phone number for the household, this field reports blank.  Numeric, 10 digits	Census > People > Households > Address > Phone Number Household.phone
Parent Email Address	Reports the email address of the primary parent/guardian.  If there is no email address for the household, this field reports blank.  Alphanumeric, 50 characters	Census > People > Demographics > Personal Contact Information > Email



Data Element	Description	Location
Student First Name	Reports the student's first name.  When the Report Legal Name checkbox is marked, the student's First Name reports from the Legal First Name field.  Alphanumeric, 30 characters	Census > People > Demographics > Person Information > First Name  Identity.firstName  Census > People > Identities > Protected Identity Information > Legal First Name  Identity.legalFirstName
Student Last Name	Reports the student's last name.  When the Report Legal Name checkbox is marked, the student's Last Name reports from the Legal Last Name field.  Alphanumeric, 30 characters	Census > People > Demographics > Person Information > Last Name  Identity.lastName  Census > People > Identities > Protected Identity Information > Legal Last Name  Identity.legalLastName
NDE Student ID	Reports the unique number assigned to a student by the Department of Education.  Numeric, 10 digits	Census > People > Demographics > Person Identifiers > Student State ID Person.stateID
NDE School Agency ID	Reports the 11-digit identification number assigned to the school of enrollment. This is used to match the student to the learning mode of their school during the given month.  Reports the State District Number + School State ID  Numeric, 11 digits (XX-XXXX-XXX)	System Administration > Resources > District Information > State District Number  District.stateNumber  System Administration > Resources > School > State School Number  School.stateSchoolNumber



Data Element	Description	Location
Data Element  Days Absent or Remote from COVID	Reports the total number of instructional days the reported student was not in the classroom (absent or remote learning) due to COVID during the month.  Reports the aggregated total days of learning for the student for the given Start Date and End Date.  Districts may sum any partial days amounts.	Location  Calculated value  Student Information > General > Attendance  Attendance.status Attendance.excuse
	This is calculated based on the Attendance Code selected on the Report Editor.	
	When there are no absent or remote days for the student, a value of 0 (zero) reports.	
	Numeric, 5 digits (XX.XXX)	

#### **Previous Versions**

P-EBT Extract (Nebraska) [.2207 - .2215]