

Pre-ID HSPA (New Jersey)

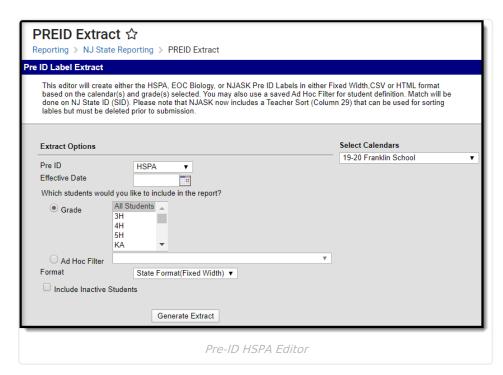
Last Modified on 10/22/2022 10:32 am CDT

Report Editor | Generate the Pre-ID HSPA Extract | HSPA Report Layout

Classic Path: NJ State Reporting > PREID Extracts > HSPA

Search Terms: PREID Extracts

The New Jersey High School Proficiency Assessment (HSPA) reports student achievement for students in grades 09-12 for those students who are actively enrolled as of the entered Effective Date on the report editor.



Report Editor

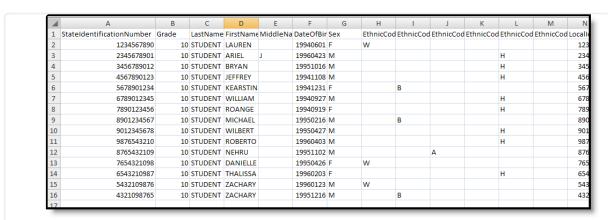
Field	Description
Pre ID	Selection indicates which assessment for which the labels will generate.
Effective Date	Entered date reflects the active enrollment date of students. A student who is not enrolled (enrollment ended) on the entered date will not be included in the labels, unless the Include Active Students checkbox is marked. Dates are entered in <i>mmddyy</i> format, or use the calendar icon to select a date.
Grade Level	Indicates the grade level of enrollment for which the labels will generate.
Ad hoc Filter	If a filter is selected (and not a grade level), labels will only generate for students included in the filter.



Field	Description
Format	Determines how the labels will generate.
Include Inactive Students	When selected, inactive students will be included in the extract, regardless of the entered Effective Date.
Calendar Selection	Selection indicates the school calendar that will be used when generating the report.

Generate the Pre-ID HSPA Extract

- 1. Select the **HSPA** option from the **PreID** dropdown list.
- 2. Enter an **Effective Date** for the report.
- 3. Select the students to include in the report by selecting **Grade levels** or an **Ad hoc Filter** that includes the students to be reported on the NJ ASK report.
- 4. Select the **Format** of the extract **State Format (Fixed Width), CSV** or **HTML**. Use the HTML or CSV format for testing and data review purposes. Use the State Format when submitting the data to the state.
- 5. Mark the **Include Inactive Students** checkbox to include those students who do not have an active enrollment record.
- 6. Select the **Calendar** to include on the report. This option defaults to the calendar selected in the Campus toolbar.

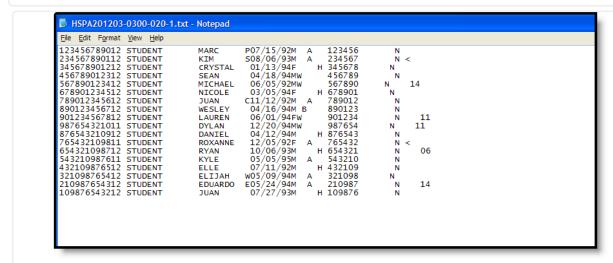


Pre-ID HSPA Report - CSV



StateIdentificationNumber	Grade	LastName	FirstName	MiddleName	DateOfBirth	Sex	EthnicCodeW	Ethnic
1234567890	10	STUDENT	LAUREN		19940601	F	W	
2345678901	10	STUDENT	ARIEL	J	19960423	M		
3456789012	10	STUDENT	BRYAN		19951016	M		
4567890123	10	STUDENT	JEFFREY		19941108	M		
5678901234	10	STUDENT	KEARSTIN		19941231	F		В
6789012345	10	STUDENT	WILLIAM		19940927	M		
7890123456	10	STUDENT	ROANGE		19940919	F		
8901234567	10	STUDENT	MICHAEL		19950216	M		В
9012345678	10	STUDENT	WILBERT		19950427	M		
9876543210	10	STUDENT	ROBERTO		19960403	M		
8765432102	10	STUDENT	NEHRU		19951102	M		
7654321098	10	STUDENT	DANIELLE		19950426	F	W	
6543210987	10	STUDENT	THALISSA		19960203	F		
5432109876	10	STUDENT	ZACHARY		19960123	M	W	
4321098765	10	STUDENT	ZACHARY		19951216	M		В
	10		DICHARD		10041222	3.6	***	

Pre-ID HSPA Report - HTML



Pre-ID HSPA Report - Fixed Width

HSPA Report Layout

Data Element	Description	Location
State Identification Number	State-assigned student identifier Numeric, 10 digits	Census > People > Demographics > Person Identifiers > State ID Number Person.stateID
Grade	Student's grade level of enrollment. Alphanumeric, 3 characters	Student Information > General > Enrollments > General Enrollment Information > Grade Enrollment.grade



Data Element	Description	Location
Last Name	Student's last name Alphanumeric, 50 characters	Census > People > Demographics > Person Information > Last Name Identity.lastName
First Name	Student's first name Alphanumeric, 30 characters	Census > People > Demographics > Person Information > First Name Identity.firstName
Middle Name	Student's first letter of the middle name Alphanumeric, 1 character	Census > People > Demographics > Person Information > Middle Name Identity.middleName
Date of Birth	Student's date of birth Date field, 8 characters (YYYYMMDD)	Census > People > Demographics > Person Information > Date of Birth Identity.birthDate
Sex	Indication of student being male or female. Alphanumeric, 1 character (M or F)	Census > People > Demographics > Person Information > Gender Identity.gender
Ethnic Code W	Indicates the student is considered to be White (Caucasian). At least one ethnic code must be selected, but multiple races may be entered. Alphanumeric, 1 character (W or blank)	Census > People > Demographics > Person Information > Race/Ethnicity > White Identity.raceEthnicity
Ethnic Code B	Indicates the student is considered to be Black or African American. At least one ethnic code must be selected, but multiple races may be entered. Alphanumeric, 1 characters (B or blank)	Census > People > Demographics > Person Information > Race/Ethnicity > Black or African American Identity.raceEthnicity



Data Element	Description	Location
Ethnic Code A	Indicates the student is considered to be Asian. At least one ethnic code must be selected, but multiple races may be entered. Alphanumeric, 1 character (A or blank)	Census > People > Demographics > Person Information > Race/Ethnicity > Asian Identity.raceEthnicity
Ethnic Code P	Indicates the student is considered to be Native Hawaiian or Pacific Islander. At least one ethnic code must be selected, but multiple races may be entered. Alphanumeric, 1 character (P or blank)	Census > People > Demographics > Person Information > Race/Ethnicity > Native Hawaiian or Other Pacific Islander Identity.raceEthnicity
Ethnic Code H	Indicates the student is considered to be Hispanic. At least one ethnic code must be selected but multiples races may be entered. Alphanumeric, 1 character (H or blank)	Census > People > Demographics > Person Information > Race/Ethnicity > Hispanic Identity.raceEthnicity
Ethnic Code I	Indicates the student is considered to be American Indian or Alaskan Native. At least one ethnic code must be selected but multiple races may be entered. Alphanumeric, 1 character (I or blank)	Census > People > Demographics > Person Information > Race/Ethnicity > American Indian or Alaska Native Identity.raceEthnicity
Local Identification Number	District- or school-assigned identification number. Numeric, 10 characters	Census > People > Demographics > Person Identifiers > Local Student Number Person.studentNumber



Data Element	Description	Location
Title 1 Math	Indicates the student receives Title 1 services for Math. Alphanumeric, 1 character	Student Information > General > Enrollments > State Reporting Fields > Title 1 Math EnrollmentNJ.title1Math
	(M or Blank)	Emonnently.ttle1Math
Title 1 LAL	Indicates the student receives Title 1 services for Language Arts.	Student Information > General > Enrollments > State Reporting Fields > Title 1 Language Arts
	Alphanumeric, 1 character (L or Blank)	EnrollmentNJ.title1LanguageArts
ED	Reports the economically disadvantaged (meal	FRAM > Eligibility > F(ree) or R(educed)
	status) eligibility of the student. If student is considered Free or Reduced, a Y reports.	Fram.eligibility
	Alphanumeric, 1 character (Y or blank)	
Homeless	Indicates the student lacks a fixed, regular and adequate residence pursuant to NJSA 18A:7B-12	Student Information > General > Enrollment > State Reporting Fields > Homeless
	and NJAC 6A:17-2.3.	Enrollment.homeless
	Alphanumeric, 1 character (Y or blank)	
Migrant	Indicates the student is of migrant status.	Student Information > General > Enrollment > State Reporting Fields > Migrant
	Alphanumeric, 1 character (Y or blank)	Enrollment.migrant
LEP	Indicates the student is considered limited English proficient. A value reports if the student entered a	Student Information > General > Enrollment > State Reporting Fields > LEP Entry Date and LEP Exit Date.
	language assistance program AFTER July 1, 2009 and is currently enrolled in the program. The following options are available:	EnrollmentNJ.lepExitDate EnrollmentNJ.lepEntryDate



Data Element	Pescription 21 - LEP student entered a language	Location
	assistance program between July 1, 2008 and June 30, 2009 and is currently enrolled in the program. • 2 - LEP student entered a language assistance program between July 1, 2007 and June 30, 2008 and is currently enrolled in the program. • 3 - LEP student entered a language assistance program before July 1, 2007 and is currently enrolled in the program. • F1 - Former LEP student exited a language assistance program between July 1, 2008 and the current test administration and is no longer enrolled in the program. • F2 - Former LEP student exited a language assistance program between July 1, 2008 and the current test administration and is no longer enrolled in the program. • F2 - Former LEP student exited a language assistance program between July 1, 2007 and June 30, 2008 and is no longer enrolled in the program. • Students who exited a language assistance program before July 1, 2007 may not be coded LEP. Alphanumeric, 2 characters	



Data Element	Description	Location
Section 504	Indicates the student receives Section 504 services.	Student Information > General > Enrollments > State Reporting Fields > Section 504
	Alphanumeric, 1 character (Y)	Enrollment.section504
Primary Disability	Reports the student's primary disability. Numeric, 2 characters	Student Information > General > Enrollments > Special Education Fields > Primary Disability Enrollment.primaryDisability
504 Accommodation A	Indicates the student receives Section 504 Setting Accommodations. Alphanumeric, 1 character	Student Information > General > Enrollments > Assessment Reporting Fields > Accommodations - Setting EnrollmentNJ. accommodationsSetting
	(A or blank)	
504 Accommodation B	Indicates the student receives Section 504 Scheduling Accommodations.	Student Information > General > Enrollments > Assessment Reporting Fields > Accommodations - Scheduling EnrollmentNJ.accommodationsSetting
	Alphanumeric, 1 character (B or blank)	
504 Accommodation C	Indicates the student receives Section 504 Test Material Accommodations.	Student Information > General > Enrollments > Assessment Reporting Fields > Accommodations - Test Materials
	Alphanumeric, 1 character (C or blank)	EnrollmentNJ.accommodationsSetting
504 Accommodation D	Indicates the student receives Section 504 Test Procedures Accommodations.	Student Information > General > Enrollments > Assessment Reporting Fields > Accommodations > Test Procedures
	Alphanumeric, 1 character (D or blank)	EnrollmentNJ.accommodationsSetting



Data Element	Description	Location
IEP Exempt from Taking Math	Indicates the student is exempt from taking a Math assessment. The student must be considered Special Education in order to have an IEP exemption. Alphanumeric, 1 character (M or blank)	Student Information > General > Enrollments > Assessment Reporting > Exempt from Taking Math EnrollmentNJ.exemptTakingMath
IEP Exempt from Taking LAL	Indicates the student is exempt from taking a Language Arts assessment. The student must be considered Special Education in order to have an IEP exemption. Alphanumeric, 1 character (L or blank)	Student Information > General > Enrollments > Assessment Reporting > Exempt from Taking LAL EnrollmentNJ.exemptTakingLAL
IEP Exempt from Passing Math	Indicates the student is not required to pass the Math assessment. The student must be considered Special Education in order to have an IEP exemption. Alphanumeric, 1 character (M or blank)	Student Information > General > Enrollments > Assessment Reporting > Exempt Passing Math EnrollmentNJ.exemptPassingMath
IEP Exempt from Passing LAL	Indicates the student is not required to pass the Language Arts assessment. The student must be considered Special Education in order to have an IEP exemption. Alphanumeric, 1 character (L or blank)	Student Information > General > Enrollments > Assessment Reporting > Exempt Passing LAL EnrollmentNJ.exemptPassingLAL
TID < 1	Indicates the student's Time in District (TID) is less than one year. Alphanumeric, 1 character (Y or blank)	Student Information > General > Enrollments > State Reporting Fields > District Entry Date Enrollment.districtEntryDate



Data Element	Description	Location
TIS < 1	Indicates the student's Time in School (TIS) is less than one year. Alphanumeric, 1 character (Y or blank)	Student Information > General > Enrollments > State Reporting Fields > School Entry Date Enrollment.schoolEntryDate
Supplemental Education Services (SES)	Indicates the student is receiving supplemental educational services at a designated school. Value reports the State School Number. Numeric, 3 characters	Student Information > General > Enrollments > State Reporting Fields > Supplemental Education Services EnrollmentNJ.supplementalEdServices
Sending School CDS	Reports the County-Receiving District-Receiving School if the student attends school in a location outside of his district. This field reports a blank value when the student is not sent from another school. Alphanumeric, 11 characters	Student Information > General > Enrollments > State Reporting Fields > Attending County plus Attending District plus Attending School EnrollmentNJ.attendingSchool EnrollmentNJ.attendingDistrict EnrollmentNJ.attendingCounty