

PIMS Keystone Exemption Extract

Last Modified on 10/22/2022 10:35 am CDT

Report Logic | Generate the Template | Report Layout

Classic View: PA State Reporting > PIMS Extracts > Keystone Exemption Extract

Search Terms: PIMS Extracts

The Keystone Exemption Extract identifies students enrolled in Keystone trigger courses during the 20190-20 school year. It includes information on students being first time test takers, repeat test takers within Keystone testing windows, and whether those students passed those trigger courses.

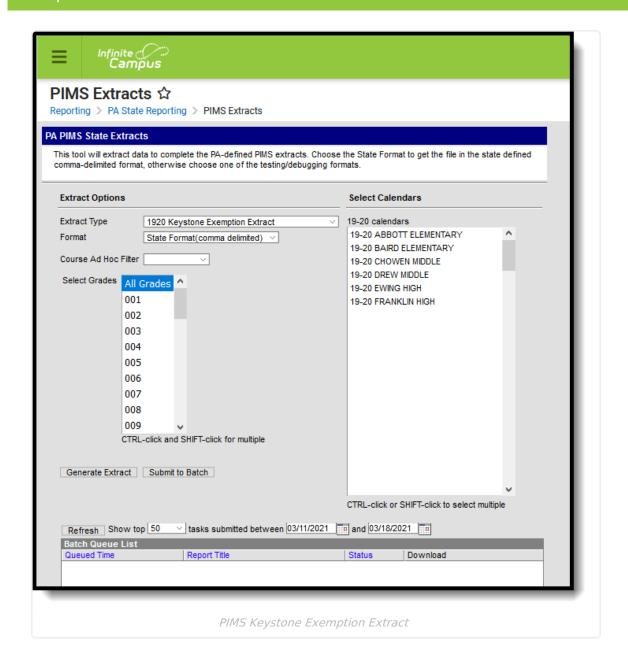
Keystone Testing Windows are:

• 2019: Summer

2019: Winter Wave 12020: Winter Wave 2

• 2020: Spring





Report Logic

Information is ONLY reported for the 2019-20 school year.

- Students must be scheduled into the course for at least one day.
- Students are not reported when the Course Type is RM.
- One record per Student State ID and Category Set Code combination reports. Up to three
 records can report per student, one for each Category Set Code Algebra 1 (ALG), Biology
 (BIO), or Literature (LIT).

Two separate student populations report:

Population 1. 19-20 Calendar Courses

This population reports all students scheduled into courses where any of the following Keystone Assessment Codes are assigned to the Course:



- KALG1SPR
- KBIOSUM
- KALG1SUM
- KBIOWIN
- KALG1WIN
- KLITSPR
- KBIOSPR
- KLITSUM
 - KLITWIN

Population 2. 19-20 Transcript Entries

This population looks at student transcript entries for the 2019-20 school year and identifies students who were never scheduled into a course with the Assessment State Codes of the following:

- KALG1SPR
 KBIOSUM
- KALG1SUM
- KBIOWIN
- KALG1WIN
- KLITSPR
- KBIOSPR
- KLITSUM
 - KLITWIN

Use the Course Ad hoc Filter fields to find students who were never in a course with one of the above assessments and only have a transcript entry for that course. See the sample Ad hoc filter below (in the Click here to expand section) for an example.

Click here to expand...

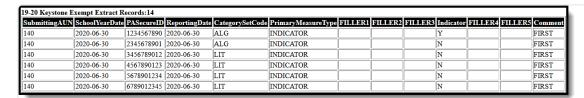
Students included in Population 2 are added to the students in Population 1 when the Course Ad hoc Filter is selected when generating the report. Both student populations are included in the report when using the Course Ad hoc Filter.

See the PIMS Reporting article for additional PIMS Reporting information.

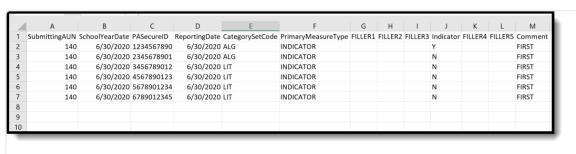
Generate the Template

- 1. Select 1920 Keystone Exemption Extract from the Extract Type from the dropdown list.
- 2. Select the **Format** of the extract.
- 3. Select a Course Ad hoc Filter (uses the Course/Section Data Type in the Query Wizard) to narrow the results of the extract.
- 4. Select the desired Grade Levels.
- 5. Select the appropriate Calendar(s) from which to include data on the extract.
- 6. Click the Generate Extract button or the Submit to Batch button, if available. The extract displays in the selected format.





Keystone Exemption - HTML Format



Keystone Exemption - CSV Format

Report Layout

Data Element	Description	Campus Location
Submitting AUN	Reports the State District Number Numeric, 9 digits	System Administration > Resources > District Information > State District Number District.number
School Year Date	Reports the last day of the 2019-20 school year (June 30, 2020). Date field, 10 characters (YYYY-MM-DD)	System Administration > Calendar > Calendar > Calendar > End Date Calendar.endDate
PA Secure ID	Reports the student's state identification number. Numeric, 10 digits	Census > People > Demographics > Person Identifiers > Student State ID Person.stateID
Reporting Date	Reports the last day of the 2019-20 school year (June 30, 2020). Date field, 10 characters (YYYY-MM-DD)	System Administration > Calendar > Calendar > Calendar > End Date Calendar.endDate



Data Element	Description	Campus Location
Category Set Code	Reports the Keystone Subject Area of Exemption, as one of the following: ALG1920: Algebra 1 BIO1920: Biology LIT1920: Literature When the student matches report population 1, the Course Assessment tool is used to find the most recent associated Keystone state coded assessment: Reports ALG when Assessment State Code = KALG1SPR or KALG1SUM or KALG1WIN Reports LIT when Assessment State Code = KLITSPR or KLITSUM or KLITWIN Reports BIO when Assessment State Code = KBIOSPR or KBIOSUM or KBIOWIN When the student matches report population 2, the state coded course that matches the State code of the Ad hoc filter is used first, then the Course Assessment tool to find the most recent associated Keystone state coded assessment: Reports ALG when Assessment: Reports ALG when Assessment State Code = KALG1SPR or KALG1SUM or KALG1WIN Reports LIT when Assessment State Code = KLITSPR or KALG1SUM or KLITSUM or KBIOSUM	Assessment > Test Setup > Test Type > State Code Test.stateCode
Primary Measure Type	Always reports a value of INDICATOR.	N/A
Filler Field	This field reports blank.	N/A



Data Element	Description	Campus Location
Filler Field	This field reports blank.	N/A
Filler Field	This field reports blank.	N/A
Indicator	Reports whether a student completed or passed the subject. The student's Transcript is used to find an entry with a matching course. • When the Credits Earned value for that course entry is greater than zero (0), a value of Y reports. • Where there is no Transcript entry or the Credits Earned for that course is 0 or blank, a value of N reports.	Student Information > General > Transcripts > Transcript Detail > Credit Information TranscriptCredit.creditsEarned
Filler Field	This field reports blank.	N/A
Filler Field	This field reports blank.	N/A



Data Element	Description	Campus Location
Comment	Reports whether the student took the test for the first time or is taking the test for a second time. Reports either FIRST or REPEAT. Reports FIRST when the student	Student Information > General > Assessments Test.name
	does not have an assessment prior to July 1, 2019 where the state code on the assessment is KALG1SPR, KALG1SUM, KALG1WIN, KBIOSPR, KBIOSUM, KBIOWIN, KLITSPR, KLITSUM, KLITWIN.	Assessment > Test Setup > Test Type > State Code Test.stateCode
	Reports REPEAT when the student has an assessment prior to July 1, 2019 with the following logic: • The Category Set Code (field 5) is ALG, an assessment with a state code of KALG1SPR, KALG1SUM or KALG1WIN and the Assessment Subject standard code is ALG. • The Category Set Code (field 5) is LIT, an assessment with a state code of KLITSPR, KLITSUM, KLITWIN or KEYSTONE and the Assessment Subject standard code is LIT. • The Category Set Code (field 5) is BIO, an assessment with a state code is KBIOSPR, KBIOSUM, KBIOWIN and Assessment Subject standard code is BIO.	