

# Student Section Results (SLDS) (Vermont)

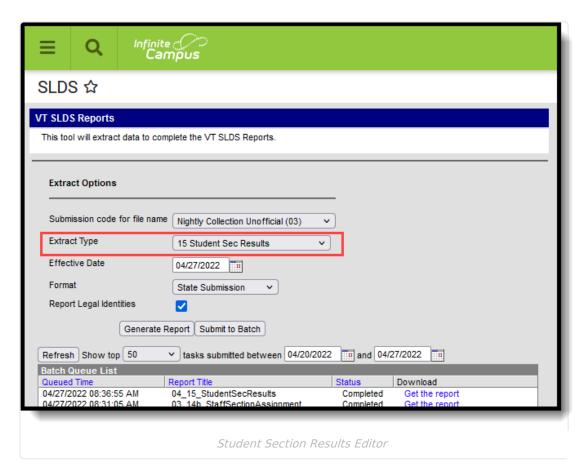
Last Modified on 10/22/2022 10:39 am CDT

Report Logic | Report Editor | Generate the Report | Report Layout

Classic View: VT State Reporting > SLDS > Extract Type > 15 Student Sec Results

Search Terms: SLDS

The Student Section Results extract collects the scores the student received in a course, and aims to enhance Vermont's ability to efficiently and accurately manage, analyze, and use education data.



### **Report Logic**

Students who have any enrollment in the calendar that is prior to the entered Effective Date are included in the report, unless their enrollment record is marked as State Exclude.

The Course must have a SCED code assigned to it to be included (Scheduling > Courses > Course > NCES Data > NCES Code).

Students must have a State Grade assigned to them.



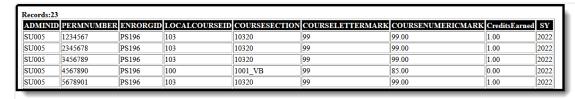
Students must have a grading task or standard marked as State Reported.

#### **Report Editor**

Field	Description
Submission Code for File Name	Indicates the report naming convention based on the submission time frame of the report.
Extract Type	Indicates which extract generates. For this instance, select <b>14a Stu Section Enrollment.</b>
Effective Date	Indicates the date from which data is pulled for the report. This field auto- populates with the current date; use the calendar icon to select a new date or enter a new date in <i>mmddyy</i> format.
Format	Determines the format for the report. Use <b>State Submission</b> when submitting the final data. Use <b>HTML</b> for data review and testing.
Report Legal Identities	When marked, the student or staff name and gender report from the Protected Identities Information on the Identities record.
Select Calendars	The calendar(s) from which data is pulled for the report. This option is only available when generating the <i>HTML</i> for the <b>File Format</b> and can assist with verifying data for individual calendars.
Generate Report Submit to Batch	Users have the option of submitting the report request to the batch queue by clicking <b>Submit to Batch</b> instead of <b>Generate Extract</b> . This process allows larger reports to generate in the background without disrupting the use of Campus.

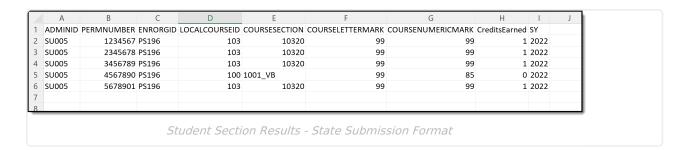
## **Generate the Report**

- 1. Select the appropriate **Submission Code for file name** from the dropdown.
- 2. Select 15 Student Sec Results for the Extract Type.
- 3. Enter the desired **Effective Date.**
- 4. Select the desired Format.
- 5. If desired, mark the **Report Legal Identities** checkbox.
- 6. If generating in HTML Format, select the desired Calendars from which to report data.
- 7. Click the **Generate Report** button. The report displays in the selected format.



Student Section Results - HTML Format





# **Report Layout**

Element	Logic	Location
ADMINID	The VT AOE assigned unique identifier for the Supervisory Union/District that is submitting data.  Alphanumeric, 6 characters	System Administration > Resources > District Information > District Detail > State District Number  District.number
PERMNUMBER	The VT AOE assigned unique student identifier. This number is distinct for each student over time.  Numeric, 10 digits	Census > People > Demographics > Person Identifiers > Student State ID.  Person.stateID
ENRORGID	The VT AOE assigned unique identifier for an organization providing direct instructional or educational services.  Alphanumeric, 6 characters	System Administration > Resources > School > School Detail > State School Number School.number
LOCALCOURSEID	A unique identifier assigned by the school to each of their courses offered in a school year.  Alphanumeric, 55 characters	Scheduling > Courses > Course > Course Editor > Number  Course.number



Element	Logic	Location
	A unique identifier assigned by the school to each of their course sections offered in a given school year.	Scheduling > Courses > Course > Course Information > Number Course.number
	The Course Section number is the Course Number and Section Number combined. It also includes an Flexible Pathways code that is selected on the Course Section editor.	Scheduling > Courses > Course > Sections > Section Editor > Section Number  Section.number
	A Course Number of 100, a Section Number of 20, and a Flexible Pathways code of CP reports as 10020_CP.  Alphanumeric, 30 characters	Scheduling > Courses > Course > Sections > Section Editor > Flexible Pathways  Section.instructionalSetting
	An alphabetical or categorical expression of performance earned by an individual.  Reports from Grading Tasks that are marked as State Reported.  The State Score from the Score Group List Items Detail reports.  Code 99 reports a numeric Score.  Numeric, 2 digits	Grading & Standards > Grading Tasks  Grading & Standards > Score Groups & Rubrics>Score Group List Items Detail > State Score  ScoreListItem.stateScore



Element	Logic	Location
COURSENUMERICMARK	A course mark on a 100-point (percentage) scale. Reports from Grading Tasks that are marked as State Reported.  The State Score from the Score Group List Items Detail reports.  If State Code 99 is selected on State Code on Score Group and Rubrics, then the Numeric Score reports and Code 99 reports as the Course Letter Mark score.  Numeric, 6 digits NNN.NN	Grading & Standards > Grading Tasks  Grading & Standards > Score Groups & Rubrics>Score Group List Items Detail > State Score  ScoreListItem.score
CreditsEarned	The amount of credits earned by a student upon completion of the course section.  The default value for this field is 0.  Numeric, 5 digits (NN.NN)	Student Information > General > Transcripts > Transcript Credit > Earned  GradingTaskCredit.credit
SY	The school year for which data is being submitted.  Numeric, 4 digits (YYYY)	N/A

#### **Previous Version**

Student Section Results (SLDS) (Vermont) [.2124 - .2215]